

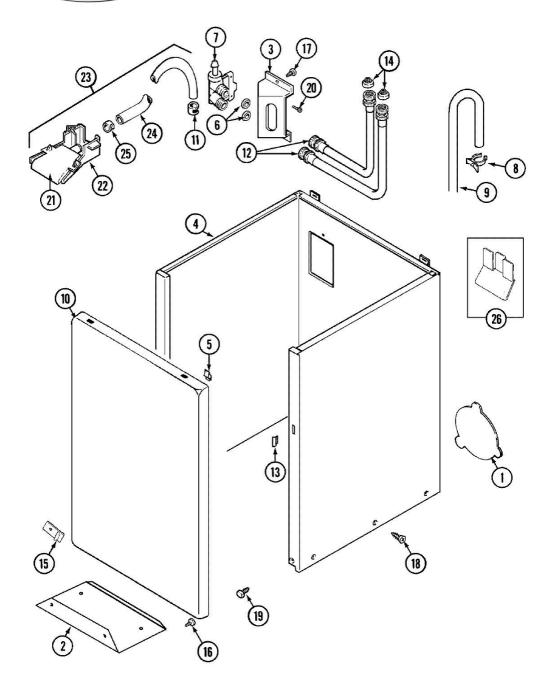


No.Ilus.	N de Parte	Series 10	DESCRIPCIÓN
1	22003428	Series 10	LEG, ADJUSTABLE (W/NUT)
2	22001172	Series 10	BASE (W/DAMPER PADS)
3	Y015627	Series 10	SCREW, HEX HD CAP 5/16 X 5/8
4	W10175939	Series 10	BOLT & GASKET ASSY.(SHORT)
4	W10175938	Series 10	BOLT & GASKET ASSEMBLY (LONG)
5	213053	Series 10	BRACE, TUB
6	22001300	Series 10	SPRING, CENTERING
7	203725	Series 10	DAMPER W/BOLT & CLIP
8	203956	Series 10	DAMPER PAD KIT (W/POLY LUBE)
9	213073	Series 10	WASHER, DOUBLE
11	W11129403	Series 10	BOLT, EYE/CENTERING SPRING
12	901220	Series 10	WIRE, GROUND
13	213045	Series 10	DRAIN HOSE-TUB TO PUMP
15	285655	Series 10	CLAMP, HOSE
16	3400029	Series 10	NUT, WASHERED LOCK
17	22001301	Series 10	MOUNT, MOTOR LOWER-ASSEMB
18	6-2008160	Series 10	PULLEY, MOTOR (W/SET SCREW)
19	12002353	Series 10	MOTOR - TWO SPEED 120-60
20	22001586	Series 10	DEFLECTOR, WATER
21	911852	Series 10	WASHER, LOCK (BRACE)
22	205131	Series 10	SWITCH, MOTOR START
22	206504	Series 10	MOTOR EXTERNAL START SWITCH
23	215098	Series 10	SHIELD, MOTOR
24	Y052734	Series 10	NUT
25	Y052785	Series 10	NUT,BRACE TO DAMPER
26	210385	Series 10	NUT, LOCK
27	211949	Series 10	NUT, EYEBOLT



No.Ilus.	N de Parte	Series 10	DESCRIPCIÓN
28	6-2022030	Series 10	PUMP AS PAK
29	205000	Series 10	GLIDE KIT (4 W/POLY LUBE)
30	212979	Series 10	WASHER, TUB BRACE
31	210684	Series 10	FOOT, RUBBER
32	22003235	Series 10	SCREW, BEARING INSERT
33	489128	Series 10	SCREW
34	Y014874	Series 10	SCREW, HEX HD No.10 X 1/2 INC
35	W10346892	Series 10	SCREW
36	Y053241	Series 10	SET SCREW, PULLEY
37	205000	Series 10	GLIDE & SPRING KIT
38	214956	Series 10	MOUNT, MOTOR/UPPER
39	Y054867	Series 10	WASHER, LOCK
40	211100	Series 10	WASHER, CUSHION
41	12112425	Series 10	V BELT, PUMP
42	12112425	Series 10	V BELT, DRIVE PULLEY





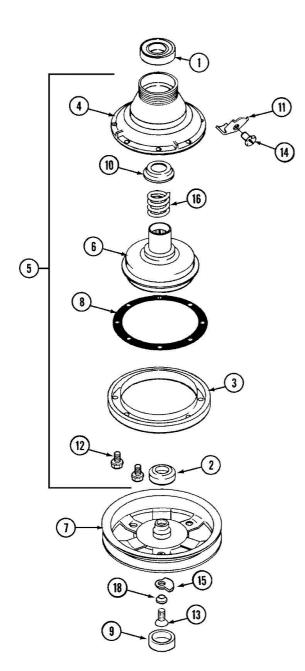


No.Ilus.	N de Parte	Series 10	DESCRIPCIÓN
1	211294	Series 10	SCREW
1	211878	Series 10	PLATE, ACCESS
1	22001683	Series 10	PLATE, ACCESS (W/HOLE)
2	213846	Series 10	GUARD, BELT
3	22002361	Series 10	BRACKET, VALVE
3	22003217	Series 10	SCREW, BRACKET TO CABINET
4	22002657	Series 10	CABINET ASSEMBLY (BSQ)
5	22001650	Series 10	FASTENER, SPRING
6	Y013783	Series 10	GASKET, INLET HOSE
7	214337	Series 10	SCREEN, VALVE
7	22002360	Series 10	VALVE, WATER
8	22001815	Series 10	CLIP, HOSE
9	22001816	Series 10	HOSE, DRAIN
9	22003410	Series 25	HOSE, DRAIN
9	22002701	Series 25	RETAINER, DRAIN HOSE
10	22001817	Series 10	SHEET, SOUND DAMPER (FT. PNL)
10	22002658	Series 10	PANEL, FRONT (BSQ)
11	216169	Series 10	CLAMP,HOSE-INJEC.HOSE TO VALVE
12	202860	Series 10	INLET HOSE ASSY.
13	22002331	Series 10	SPACER, FRONT PANEL
14	12001413	Series 10	SCREEN WASHER, INLET HOSE
15	22001995	Series 10	SCREW
15	22002376	Series 10	CLIP
15	22002377	Series 10	CLIP, RETAINER (LOWER)
15	22002378	Series 10	SCREW
16	211294	Series 10	SCREW
17	22002372	Series 10	SCREW



No.Ilus.	N de Parte	Series 10	DESCRIPCIÓN
18	213007	Series 10	SCREW, CABINET
19	213121	Series 10	SCREW
19	213122	Series 10	SCREW,CBNT.TO FRNT OF BASENA
20	Y313561	Series 10	SCREWNA
21	22001187	Series 10	INJECTOR (UPR)
22	22001186	Series 10	INJECTOR (LWR)
23	22001304	Series 10	INJECTOR ASSY., WATER
24	22001190	Series 10	HOSE, INJECTOR
25	216169	Series 10	CLAMP,HOSE-INJEC.HOSE TO VALVE
26	22001972	Series 10	CLIP, CABINET



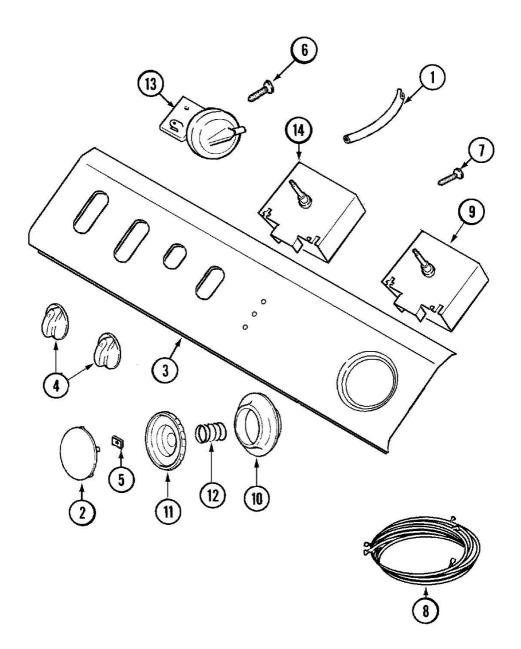






No.Ilus.	N de Parte	Series 10	DESCRIPCIÓN
1	22003441	Series 10	BALL BEARING, RADIAL
2	200835	Series 10	BEARING, BRAKE ROTOR
3	6-2011900	Series 10	DRUM, BRAKE
4	6-2011900	Series 10	HOUSING, BRAKE
5	6-2011900	Series 10	BRAKE ASSEMBLY
6	6-2011900	Series 10	ROTOR, BRAKE (W/FACING)
7	22002431	Series 10	PULLEY ASSEMBLY
8	6-2011900	Series 10	GASKET, BRAKE DRUM
9	W10850494	Series 10	COVER, DUST (PLASTIC)
10	6-2011900	Series 10	RETAINER, BRAKE SPRING
11	213325	Series 10	CLIP, RETAINER
12	211000	Series 10	SCREW, HEX HEAD (BRAKE DRUM)
13	912618	Series 10	SCREW, STOP LUG (CENTER SHAFT)
14	3934714	Series 10	SCREW, RETAINING CLIP

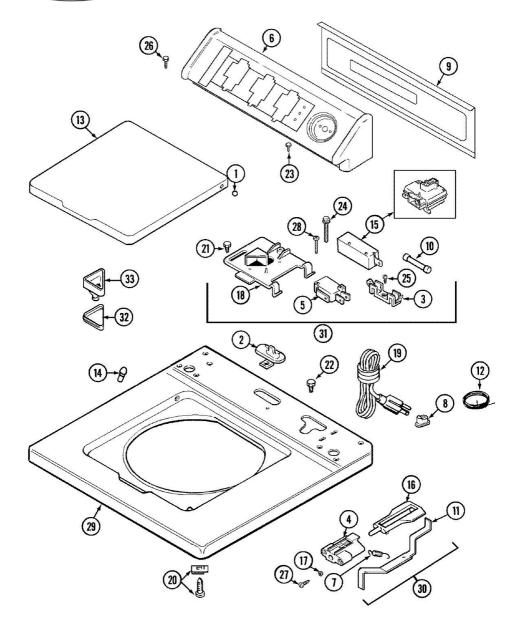






No.Ilus.	N de Parte	Series 10	DESCRIPCIÓN
1	22001619	Series 10	TUBE, WATER LEVEL SWITCH
2	33002347	Series 10	TIMER KNOB INSERT/CAP
3	22002896	Series 10	PANEL, CONTROL (BSQ)
4	22002589	Series 10	KNOB, SELECTOR
5	211605	Series 10	RETAINER, TIMER KNOB
6	8534058	Series 10	SCREW
7	3400094	Series 10	SCREW, TIMER
8	22002207	Series 10	HARNESS, WIRE
9	22003362	Series 10	TIMER
9	22003362	Series 30	TIMER
10	22002598	Series 10	BEZEL, TIMER DIAL (BSQ)
11	22001659	Series 10	TIMER KNOB - GREY
12	211065	Series 10	SPRING, TIMER KNOB
13	22001656	Series 10	5 LEVEL ROTARY PRESSURE SWITCH
14	22001825	Series 10	TEMPERATURE SWITCH - ROTARY
15	22001764	Series 10	MANUAL, USE & CARE
15	22001832	Series 10	MANUAL, USE & CARE





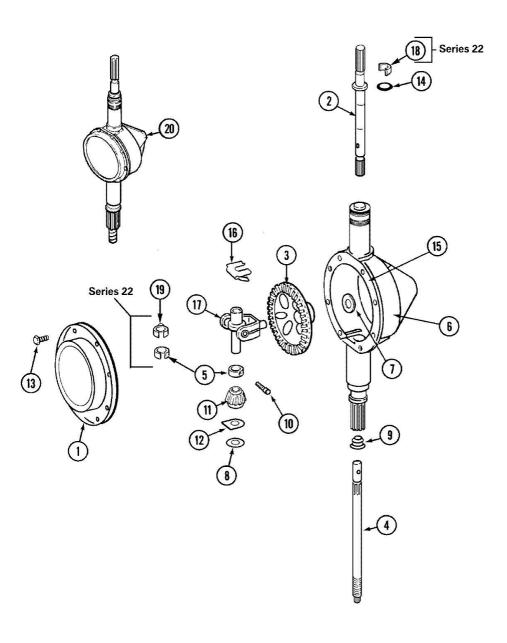


No.Ilus.	N de Parte	Series 10	DESCRIPCIÓN
1	211726	Series 10	HINGE, BALL
2	W11233072	Series 10	SCREW
2	22001298	Series 10	CAP, TOP COVER
4	22002135	Series 10	BRACKET, UNBALANCE
6	22002616	Series 10	CONSOLE (BSQ)
7	213720	Series 10	SPRING
8	211881	Series 10	GROMMET, CORD
9	216423	Series 10	SCREW
9	22001662	Series 10	SCREW
9	22001814	Series 10	BACK PANEL, CONSOLE
11	22001968	Series 10	LEVER, UNBALANCE
12	22001654	Series 10	WIRE, GROUND
12	Y705026	Series 10	SCREW
13	22002654	Series 10	LID, WITH LEGEND (BSQ)
14	212716	Series 10	BUMPER, LID
15	12001908	Series 10	SWITCH, LID
15	22001972	Series 15	CLIP, CABINET
16	216255	Series 10	PLUNGER, UNBALANCE
17	211500	Series 10	WASHER, BRACKE TO TOP COVER
19	22003062	Series 10	CORD, POWER
20	22001402	Series 10	SCREW
21	W11233072	Series 10	SCREW
22	Y705026	Series 10	SCREW
23	216423	Series 10	SCREW
24	213501	Series 10	SCREW, No.6-20 X 1-1/8 INCH
25	Y311711	Series 10	SCREW
26	216423	Series 10	SCREW



No.Ilus.	<u>N de Parte</u>	Series 10	DESCRIPCIÓN		
27	22001600	Series 10	SCREW (OVAL CTSK HD)		
28	22001352	Series 10	SCREW, CHECK SWITCH		
29	22002650	Series 10	COVER, TOP ASSY (BSQ-BLEACH)		
30	22001969	Series 10	UNBALANCE LEVER ASSEMBLY		
31	22001682	Series 10	SWITCH ASSY., LID W/4AMP FUSE		
32	215374	Series 10	GASKET FOR BLEACH CUP		
33	22002596	Series 10	CUP, BLEACH (BSQ)		

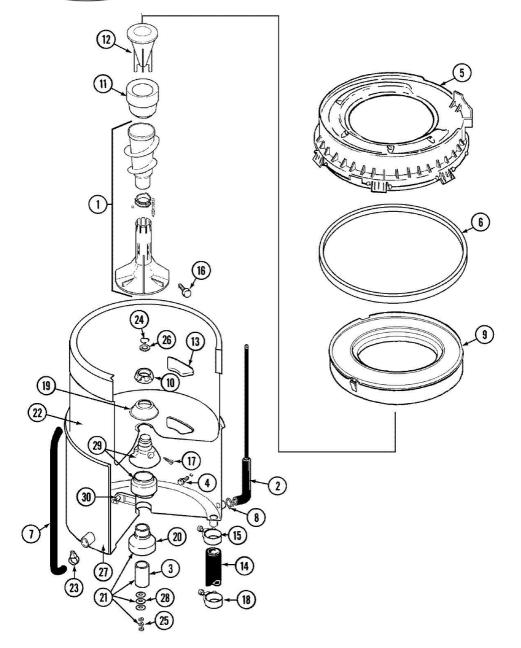






No.Ilus.	N de Parte	Series 10	DESCRIPCIÓN
1	206628	Series 10	COVER, TRANSMISSION
2	6-2168983	Series 10	SHAFT, AGITATOR
3	206713	Series 10	GEAR, BEVEL
4	22002342	Series 10	SHAFT, CENTER (DEEP TUB)
5	22002353	Series 22	COLLAR, CENTER SHAFT
6	22002416	Series 10	ASSEMBLY, CASE CASTING DEEP
7	215394	Series 10	WASHER, BEVEL GEAR
8	211483	Series 10	WASHER, SPLINED
9	207843	Series 10	SEAL, LIP (CENTER SHAFT)
10	W10124350	Series 22	NOT REQUIRED PART OR SEE NOTE
11	215401	Series 10	PINION
12	215395	Series 10	PLATE, CLUTCH
13	215417	Series 22	SCREW, TRANSMISSION COVER
14	22002417	Series 10	O-RING AGITATOR SHAFT
15	Y058700	Series 10	SILASTIC,ADH.SEALANT
16	W10124350	Series 22	NOT REQUIRED PART OR SEE NOTE
17	206685	Series 10	BLOCK, TORQUE AND YOKE ASSEM
18	22002340	Series 10	COLLAR, AGITATOR SHAFT
19	22002341	Series 10	COLLAR, LOWER PLASTIC KEEPER
20	22002126	Series 10	TRANS (DEEP TUB, COMPLETE)







No.Ilus.	N de Parte	Series 10	DESCRIPCIÓN
1	22001821	Series 10	AGITATOR AUGER & BASE ASSY.
1	22001821	Series 29	ASSY,AUGER & AGITAT(ASPK-DEPL)
2	22001036	Series 10	TUBE, WATER LEVEL SWITCH
3	211130	Series 10	LINER, TUB BEARING
4	W10175939	Series 10	BOLT & GASKET ASSY.(SHORT)
4	W10175938	Series 10	BOLT & GASKET ASSEMBLY (LONG)
5	22001299	Series 10	TUB COVER & GASKET ASSEMBLY
6	Y22001201	Series 10	GASKET, TUB COVER
7	22001320	Series 10	TUBE, BLEACH
8	211641	Series 10	CLAMP, 1-1/16``
9	22001142	Series 10	RING, BALANCE (W/CONCRETE)
10	211047	Series 10	NUT, CLAMPING (INNER TUB)
11	22001805	Series 10	HOUSING, DISPENSER
12	22001806	Series 10	CUP, FABRIC SOFTENER
13	207219	Series 10	FILTER, SELF-CLEANING
14	213045	Series 10	DRAIN HOSE-TUB TO PUMP
15	22001640	Series 10	CLAMP, HOSE
16	22001819	Series 10	LOCKING SCREW & O RING
17	22001423	Series 10	SCREW, SET (TORX)
18	22001640	Series 10	CLAMP, HOSE
19	211210	Series 10	WASHER, CLAMPING NUT
20	6-2040130	Series 10	BEARING, TUB
21	204013	Series 10	TUB BEARING REPAIR KIT
22	22001139	Series 10	TUB, INNER (EX. LARGE)
23	205161	Series 10	CLAMP - 15/16``
24	Y015667	Series 10	RETAINING RING
25	Y054867	Series 10	WASHER, LOCK
26	Y015666	Series 10	WASHER, RETAINING (CENTER SEAL)-



No.Ilus.	<u>N de Parte</u>	Series 10	DESCRIPCIÓN
27	22001114	Series 10	TUB, OUTER (EX. LARGE)
28	211100	Series 10	WASHER, CUSHION
29	6-2095720	Series 10	MOUNTING STEM AND SEAL KIT
30	214434	Series 10	SPOUT, DEFLECTOR