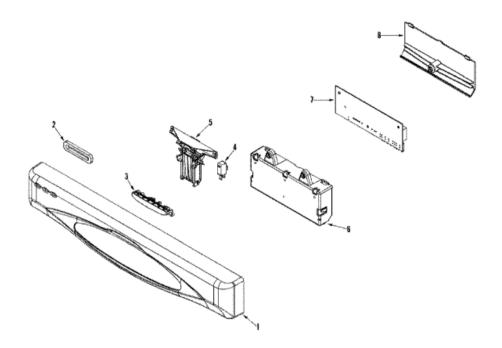


MDB5600AWW CONTROL PANEL



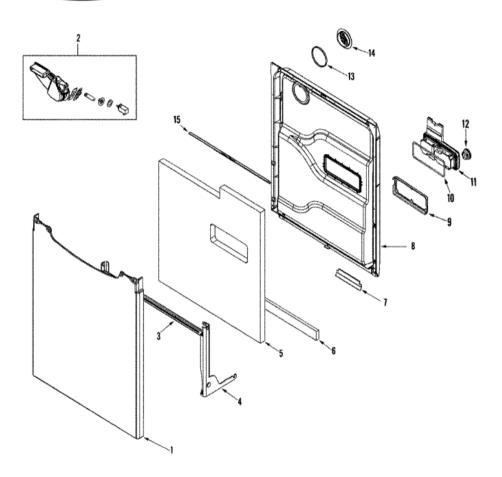


MDB5600AWW CONTROL PANEL

| 1 | 912615 | SCREW, No.8X1/2 HEX WASHER HEAD (S/P) |
|---|-----------|---------------------------------------|
| 1 | Y99002779 | PANEL, CONTROL (WHT) (S/P) |
| 2 | 99003222 | VENT SEAL, CONTROL PANEL (S/P) |
| 3 | 99002579 | HANDLE, LATCH (WHT) (S/P) |
| 4 | 99002751 | SWITCH, DOOR (S/P) |
| 5 | 99003347 | LATCH ASSEMBLY |
| 6 | 912615 | SCREW, No.8X1/2 HEX WASHER HEAD (S/P) |
| 6 | 99002576 | HOUSING, BOARD (BASE) (S/P) |
| 7 | 99003160 | BOARD, CONTROL (S/P) |
| 7 | 12002709 | BOARD, CONTROL |
| 8 | 912615 | SCREW, No.8X1/2 HEX WASHER HEAD (S/P) |
| 8 | 99002575 | HOUSING, BOARD (TOP) (S/P) |
| 9 | 99002581 | DESCONTINUADO |
| 9 | 99002845 | WIRE HARNESS, MICROPROCESSOR (S/P) |
| 9 | 99002986 | WIRE HARNESS, MICROPROCESSOR (S/P) |



MDB5600AWW DOOR



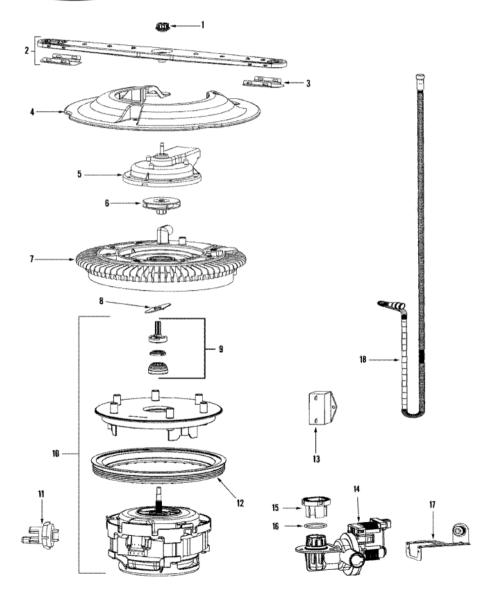


MDB5600AWW DOOR

| 1 | 99002770 | PANEL, DECO (W/DAMPER-WHT) (S/P) |
|----|-----------|---------------------------------------|
| 2 | 99002673 | VENT HOUSING ASSEMBLY (S/P) |
| 3 | 99002604 | DESCONTINUADO |
| 4 | 99001075 | SCREW (S/P) |
| 4 | 99002929 | BRACKET, HINGE (LT) (S/P) |
| 4 | 99002930 | BRACKET, HINGE (RT) (S/P) |
| 5 | Y99002587 | INSULATION, DOOR (S/P) |
| 6 | 903233 | FOAM STRIP, INSULATION (S/P) |
| 7 | 99002756 | PUSHNUT, STAINLESS (S/P) |
| 7 | 99002589 | SEAL, DOOR (BTM) (S/P) |
| 8 | 99002970 | DOOR, INNER (W/DAMPER) (S/P) |
| 8 | Y912620 | SCREW (S/P) |
| 8 | 12002179 | DOOR, INNER (W/DAMPER) (S/P) |
| 9 | 99003316 | BRACKET, DISPENSER MOUNTING (S/P) |
| 9 | 912615 | SCREW, NO.8X1/2 HEX WASHER HEAD (S/P) |
| 10 | 99002270 | SEAL, BASE (S/P) |
| 11 | 99003317 | RINSE AID/DETERGENT DISPENSER (S/P) |
| 12 | 99002614 | KNOB, RINSE AID (W/O-RING) (S/P) |
| 13 | 99002186 | SEAL, DOOR VENT (S/P) |
| 14 | 99002590 | BEZEL, DOOR VENT (S/P) |
| 15 | 99002586 | REINFORCEMENT, INNER DOOR (S/P) |
| 15 | Y912620 | SCREW (S/P) |



MDB5600AWW PUMP & MOTOR



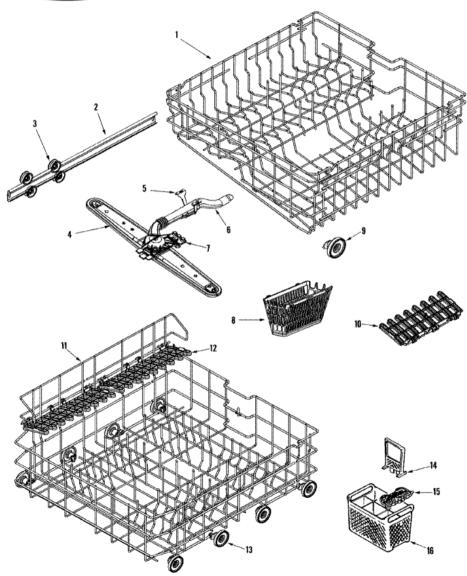


MDB5600AWW PUMP & MOTOR

| 1 | 99002654 | CAP, WASH ARM (S/P) |
|----|----------|---------------------------------------|
| 2 | 99002678 | WASH ARM, LOWER (W/SHIELDS) (S/P) |
| 3 | 99002653 | SHIELD, RADIANT (S/P) |
| 4 | 99002666 | SCREW (S/P) |
| 4 | 99002979 | GUARD, FILTER (GRAY) (S/P) |
| 5 | 99002677 | DISCHARGE HOUSING ASSY (UPR) (S/P) |
| 5 | 99002664 | SCREW, DISCHARGE HOUSING (S/P) |
| 6 | 99002659 | WASH IMPELLER ASSEMBLY (S/P) |
| 6 | 99002660 | SCREW, IMPELLER (S/P) |
| 7 | 99003291 | FILTER/FLOWPLATE ASSEMBLY (S/P) |
| 7 | 99002668 | SCREW, STAINLESS PAN HEAD (S/P) |
| 8 | 99002658 | CHOPPER (S/P) |
| 9 | 99003341 | WASH MOTOR SEAL KIT (S/P) |
| 10 | 99003430 | WASH MOTOR ASSY SEAL NOT INCL (S/P) |
| 11 | 99002651 | O-RING, TURBIDITY SENSOR (S/P) |
| 11 | 912615 | SCREW, No.8X1/2 HEX WASHER HEAD (S/P) |
| 11 | 99002650 | SENSOR, TURBIDITY (S/P) |
| 12 | 99002663 | GASKET, PUMP (S/P) |
| 13 | 99002601 | SCREW 10-32X.400 (T-20 HEAD) (S/P) |
| 13 | 99002665 | CAPACITOR, MOTOR (S/P) |
| 14 | 99002815 | FLAPPER, DRAIN PUMP VALVE (S/P) |
| 14 | 99002750 | DRAIN PUMP ASSEMBLY (S/P) |
| 15 | 99003309 | FLAPPER, DRAIN FILTER (S/P) |
| 16 | 99002857 | O-RING, DRAIN PUMP (S/P) |
| 17 | 99002657 | SCREW, DRAIN PUMP MOUNTING (S/P) |
| 17 | 99002752 | BRKT, DRAIN PUMP (W/GROMMET) (S/P) |
| 18 | 99002652 | HOSE, DRAIN (S/P) |
| 18 | 99002656 | CLAMP, DRAIN HOSE (1-3/8``) (S/P) |



MDB5600AWW TRACK & RACK ASSEMBLY



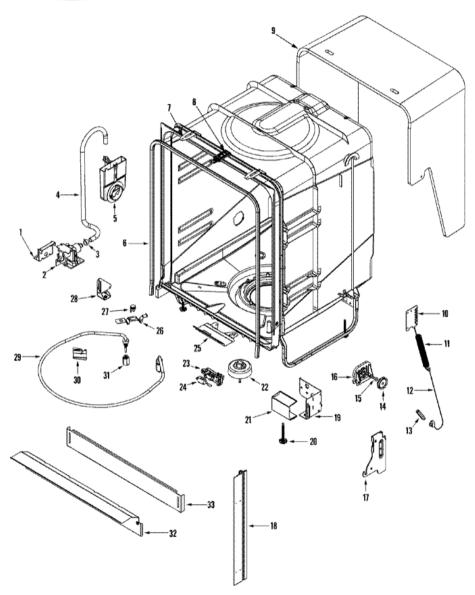


MDB5600AWW TRACK & RACK ASSEMBLY

| 1 | 99002017 | CAP, RACK (LIGHT GRAY) (S/P) |
|----|----------|--------------------------------------|
| 1 | 99002615 | RACK ASSEMBLY (UPR) (S/P) |
| 1 | 99003018 | RACK ASSEMBLY (UPR) (S/P) |
| 2 | 99002621 | TRACK, RACK (S/P) |
| 2 | 99003475 | STOP, RACK (GRAY) (S/P) |
| 3 | 99002947 | WHEEL, TUB (S/P) |
| 3 | 99002343 | SHAFT, TUB WHEEL (S/P) |
| 3 | Y912798 | WASHER, TUB WHEEL (S/P) |
| 4 | 99002740 | SCREW, TRUSS HEAD (10-18X.75) (S/P) |
| 4 | 99002624 | ARM, WASH (UPR) (S/P) |
| 5 | 99002945 | CLIP, UPR WASH MANIFOLD (BACK) (S/P) |
| 6 | 99002679 | WASH MANIFOLD ASSY (UPR) (S/P) |
| 7 | 99002669 | CLIP, UPR WASH MANIFOLD (FRT) (S/P) |
| 8 | 99002620 | BASKET, AUXILLARY (BLUE) (S/P) |
| 9 | 99002781 | WHEEL ASSEMBLY (UPR) (S/P) |
| 10 | 99002671 | SHELF, CUP (UPR) (S/P) |
| 11 | 99002017 | CAP, RACK (LIGHT GRAY) (S/P) |
| 11 | 12002181 | DESCONTINUADO |
| 11 | 99002964 | RACK ASSEMBLY (LWR) (S/P) |
| 12 | 99002672 | SHELF, CUP (LWR) (S/P) |
| 13 | 99002780 | WHEEL ASSEMBLY (LWR) (S/P) |
| 14 | 99002619 | HANDLE, SILVERWARE BASKET (S/P) |
| 15 | 99002618 | COVER, SILVERWARE BASKET (S/P) |
| 16 | 99002617 | BASKET, SILVERWARE (W/COVER) (S/P) |
| | | |



MDB5600AWW TUB





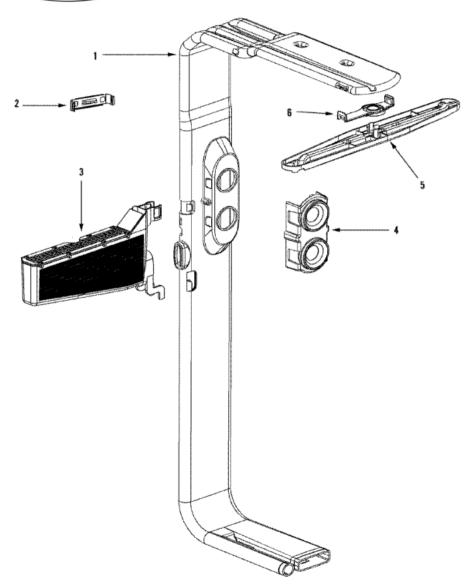
MDB5600AWW TUB

| 1 | 99002601 | SCREW 10-32X.400 (T-20 HEAD) (S/P) |
|----|----------|---------------------------------------|
| 1 | 99002629 | BRACKET, WATER VALVE (S/P) |
| 2 | 99002553 | SCREW-No.8X7/16 HEX WASHER HEAD (S/P) |
| 2 | 99002975 | VALVE, WATER (S/P) |
| 2 | 99002628 | VALVE, WATER (S/P) |
| 3 | 911856 | CLAMP, SPRING (S/P) |
| 4 | 99002852 | HOSE, INJECTOR (S/P) |
| 5 | 99002645 | INLET, AIR/WATER (S/P) |
| 5 | 99002646 | SEAL, AIR/WATER INLET (S/P) |
| 5 | 99002955 | FOAM BLOCK, AIR/WATER INLET (S/P) |
| 5 | 99002954 | FELT, AIR/WATER INLET (S/P) |
| 5 | 99002867 | FOAM INSERT, AIR/WATER INLET (S/P) |
| 5 | 99002948 | COVER, AIR/WATER INLET (S/P) |
| 6 | 99002588 | SEAL, DOOR (S/P) |
| 7 | 99002648 | BRACKET, CABINET MOUNTING (S/P) |
| 8 | 99002601 | SCREW 10-32X.400 (T-20 HEAD) (S/P) |
| 8 | 99002644 | STRIKER, DOOR (S/P) |
| 9 | 99002639 | INSULATION, TUB (S/P) |
| 9 | 99002640 | FASTENER, INSULATION (S/P) |
| 10 | 99002610 | BRACKET, SPRING ADJUSTMENT (S/P) |
| 10 | 99002601 | SCREW 10-32X.400 (T-20 HEAD) (S/P) |
| 11 | 99002598 | SPRING, DOOR (S/P) |
| 12 | 99003446 | CABLE, DOOR (S/P) |
| 13 | 99003446 | LINK, DOOR CABLE (S/P) |
| 14 | 99002608 | ROLLER, CABLE BRACKET (S/P) |
| 15 | 99002609 | SHOULDER BOLT, CABLE BRACKET (S/P) |
| 16 | 99002607 | BRACKET, CABLE (S/P) |
| 16 | 99002601 | SCREW 10-32X.400 (T-20 HEAD) (S/P) |
| 17 | 99002601 | SCREW 10-32X.400 (T-20 HEAD) (S/P) |
| 17 | 99002928 | SUPPORT, HINGE (LT) (S/P) |
| 17 | 99002927 | SUPPORT, HINGE (RT) (S/P) |
| 18 | 99002649 | STRIP, TRIM (S/P) |
| 18 | 12002185 | SCREW, TRIM MOUNTING (S/P) |

| 19 | 99002637 | BRACKET, JUNCTION BOX SUPPORT (S/P) |
|----|----------|-------------------------------------|
| 19 | 99002601 | SCREW 10-32X.400 (T-20 HEAD) (S/P) |
| 20 | 99002635 | LEG, LEVELING (S/P) |
| 21 | 912365 | SCREW (S/P) |
| 21 | 99002638 | COVER, JUNCTION BOX (S/P) |
| 22 | 99003080 | FLOAT (S/P) |
| 23 | 99002749 | SCREW, STEEL HEX HD PLASITE (S/P) |
| 23 | 99002943 | PLATE, SWITCH MOUNTING (S/P) |
| 24 | 99002631 | SWITCH, FLOAT (S/P) |
| 25 | 99002749 | SCREW, STEEL HEX HD PLASITE (S/P) |
| 25 | 99002862 | CLIP, WIRE (S/P) |
| 25 | 99002858 | CLIP, TINNERMAN (S/P) |
| 25 | 99002855 | CLAMP, HARNESS (S/P) |
| 25 | 99002862 | SHIELD, TUB (S/P) |
| 26 | 99002634 | CLIP, THERMOSTAT (S/P) |
| 27 | 99002633 | THERMOSTAT, LIMITING (S/P) |
| 28 | 99002636 | BRACKET, SUPPORT (LT) (S/P) |
| 28 | 99002601 | SCREW 10-32X.400 (T-20 HEAD) (S/P) |
| 29 | 99002971 | HEATER (S/P) |
| 29 | 99002973 | GASKET, HEATER (S/P) |
| 30 | 99002626 | BRACKET, HEATER SUPPORT (S/P) |
| 31 | 99003771 | NUT, HEATER (S/P) |
| 31 | Y913079 | O-RING, HEATER (S/P) |
| 31 | 99002627 | NUT, HEATER (S/P) |
| 32 | 99002860 | SUPPORT, FRONT (W/SEALS)(WHT) (S/P) |
| 32 | 99001194 | SCREW, ACCESS PANEL (S/P) |
| 33 | 99001194 | SCREW, ACCESS PANEL (S/P) |
| 33 | 99002766 | PANEL, TOE (W/DAMPER-WHT) (S/P) |



MDB5600AWW WATER DISTRIBUTION ASSEMBLY





MDB5600AWW WATER DISTRIBUTION ASSEMBLY

| 1 | 99002642 | MANIFOLD, MAIN (S/P) |
|---|----------|-------------------------------------|
| 2 | 99002643 | BRACKET, MANIFOLD MOUNTING (S/P) |
| 3 | 99002846 | FILTER, OVER-PRESSURE (W/CVR) (S/P) |
| 4 | 99002674 | STATION, DOCKING (W/FLAPPER) (S/P) |
| 5 | 99002676 | WASH ARM, TOP (W/RETAINER) (S/P) |
| 6 | 99002753 | RETAINER, TOP WASH ARM (S/P) |