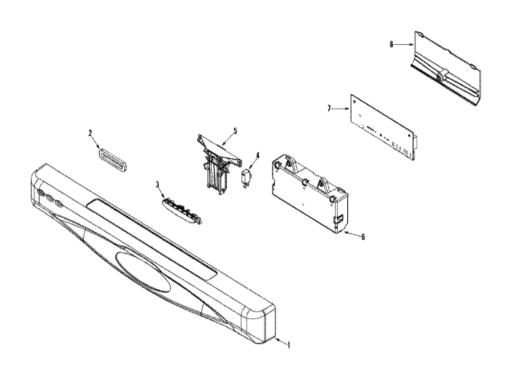


MDB9600AWW CONTROL PANEL



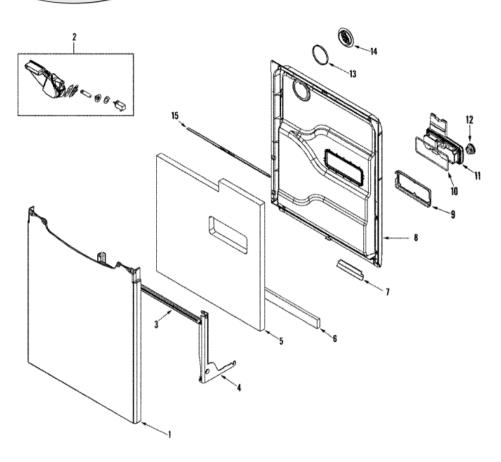


MDB9600AWW CONTROL PANEL

1	912615	SCREW, No.8X1/2 HEX WASHER HEAD (S/P)
1	99002796	PANEL, CONTROL (WHT) (S/P)
2	99003222	VENT SEAL, CONTROL PANEL (S/P)
3	99002579	HANDLE, LATCH (WHT) (S/P)
4	99002751	SWITCH, DOOR (S/P)
5	99003347	LATCH ASSEMBLY
6	99002576	HOUSING, BOARD (BASE) (S/P)
6	912615	SCREW, No.8X1/2 HEX WASHER HEAD (S/P)
7	99003161	BOARD, CONTROL (S/P)
7	12002710	BOARD, CONTROL (S/P)
7	99003161	BOARD, CONTROL (S/P)
8	912615	SCREW, No.8X1/2 HEX WASHER HEAD (S/P)
8	99002575	HOUSING, BOARD (TOP) (S/P)
9	99002986	WIRE HARNESS, MICROPROCESSOR (S/P)
9	99002845	WIRE HARNESS, MICROPROCESSOR (S/P)
9	99002581	DESCONTINUADO



MDB9600AWW DOOR



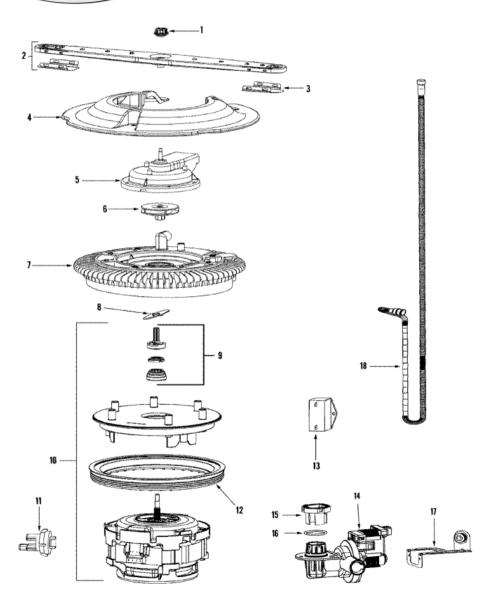


MDB9600AWW DOOR

	1	
1	99002774	PANEL, DECO (W/DAMPER-WHT) (S/P)
2	99002673	VENT HOUSING ASSEMBLY (S/P)
3	99002604	DESCONTINUADO
4	99002929	BRACKET, HINGE (LT) (S/P)
4	99002930	BRACKET, HINGE (RT) (S/P)
4	99001075	SCREW (S/P)
5	Y99002587	INSULATION, DOOR (S/P)
6	903233	FOAM STRIP, INSULATION (S/P)
7	99002756	PUSHNUT, STAINLESS (S/P)
7	99002589	SEAL, DOOR (BTM) (S/P)
8	99002970	DOOR, INNER (W/DAMPER) (S/P)
8	12002179	DOOR, INNER (W/DAMPER) (S/P)
8	Y912620	SCREW (S/P)
9	912615	SCREW, No.8X1/2 HEX WASHER HEAD (S/P)
9	99003316	BRACKET, DISPENSER MOUNTING (S/P)
10	99002270	SEAL, BASE (S/P)
11	99002611	RINSE AID/DETERGENT DISPENSER (S/P)
12	99002614	KNOB, RINSE AID (W/O-RING) (S/P)
13	99002186	SEAL, DOOR VENT (S/P)
14	99002590	BEZEL, DOOR VENT (S/P)
15	99002586	REINFORCEMENT, INNER DOOR (S/P)
15	Y912620	SCREW (S/P)



MDB9600AWW PUMP & MOTOR

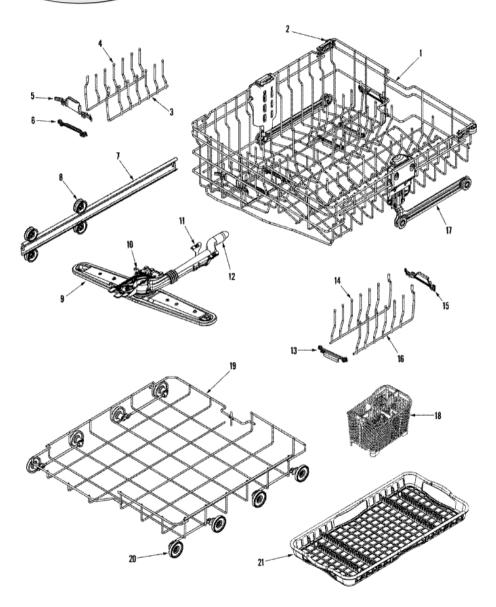




MDB9600AWW PUMP & MOTOR

1 99002654 CAP, WASH ARM (S/P) 2 99002678 WASH ARM, LOWER (W/SHIELDS) (S/P)	
+ ') COOODE / O	
3 99002653 SHIELD, RADIANT (S/P)	
4 99002666 SCREW (S/P)	
4 99002979 GUARD, FILTER (GRAY) (S/P)	
5 99002677 DISCHARGE HOUSING ASSY (UPR) (S/P)	
5 99002664 SCREW, DISCHARGE HOUSING (S/P)	
6 99002660 SCREW, IMPELLER (S/P)	
6 99002741 WASH IMPELLER ASSEMBLY (S/P)	
7 99003291 FILTER/FLOWPLATE ASSEMBLY (S/P)	
7 99002668 SCREW, STAINLESS PAN HEAD (S/P)	
8 99002658 CHOPPER (S/P)	
9 99003341 WASH MOTOR SEAL KIT (S/P)	
10 99003430 WASH MOTOR ASSY SEAL NOT INCL (S/P)	
11 99002651 O-RING, TURBIDITY SENSOR (S/P)	
11 912615 SCREW, No.8X1/2 HEX WASHER HEAD (S/P)	
11 99002650 SENSOR, TURBIDITY (S/P)	
12 99002663 GASKET, PUMP (S/P)	
13 99002601 SCREW 10-32X.400 (T-20 HEAD) (S/P)	
13 99002665 CAPACITOR, MOTOR (S/P)	
14 99002815 FLAPPER, DRAIN PUMP VALVE (S/P)	
14 99002750 DRAIN PUMP ASSEMBLY (S/P)	
15 99003309 FLAPPER, DRAIN FILTER (S/P)	
16 99002857 O-RING, DRAIN PUMP (S/P)	
17 99002657 SCREW, DRAIN PUMP MOUNTING (S/P)	
17 99002752 BRKT, DRAIN PUMP (W/GROMMET) (S/P)	
18 99002656 CLAMP, DRAIN HOSE (1-3/8``) (S/P)	
18 99002652 HOSE, DRAIN (S/P)	

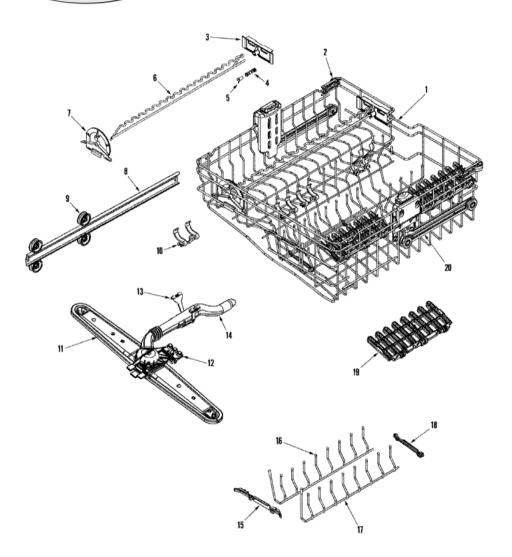






1	99002905	CAP, RACK (DARK GRAY) (S/P)
1	99003207	RACK ASSEMBLY (MIDDLE) (S/P)
1	99003307	RACK ASSEMBLY (MIDDLE) (S/P)
2	99002853	SNUGGER, RACK (S/P)
5	99002737	LATCH, FOLD AWAY TINE (FRT) (S/P)
6	99002735	PIVOT, FOLD AWAY TINE (S/P)
7	99003475	STOP, RACK (GRAY) (S/P)
7	99002621	TRACK, RACK (S/P)
8	99002947	WHEEL, TUB (S/P)
8	99002343	SHAFT, TUB WHEEL (S/P)
8	Y912798	WASHER, TUB WHEEL (S/P)
9	99002739	ARM, WASH (MIDDLE) (S/P)
9	99002740	SCREW, TRUSS HEAD (10-18X.75) (S/P)
10	99002732	CLIP, MIDDLE MANIFOLD (FRT) (S/P)
11	99002944	CLIP, MIDDLE MANIFOLD (BACK) (S/P)
12	99002793	WASH MANIFOLD ASSY (MIDDLE) (S/P)
13	99002735	PIVOT, FOLD AWAY TINE (S/P)
15	99002736	LATCH, FOLD AWAY TINE (REAR) (S/P)
17	99002782	DESCONTINUADO
17	99003585	RACK ADJUSTER ASSEMBLY (RT) (S/P)
17	99003008	RACK ADJUSTER ASSEMBLY (LT) (S/P)
17	99002783	ADJUSTER, RACK (RT) (S/P)
17	99003011	COVER, RACK ADJUSTER (GRAY) (S/P)
17	99003020	STABILIZER, RACK ADJUSTER (S/P)
17	99003178	LEVER, ADJUSTER (BLUE) (S/P)
18	99002730	BASKET, SPLIT/FIT (S/P)
18	99002731	COVER, SPLIT/FIT BASKET (S/P)
18	99002729	SPLIT/FIT BASKET (S/P)
19	12002185	PAN RACK ASSEMBLY (S/P)
19	99002905	CAP, RACK (DARK GRAY) (S/P)
20	99002780	WHEEL ASSEMBLY (LWR) (S/P)
21	99002748	BASKET, UTILITY (S/P)



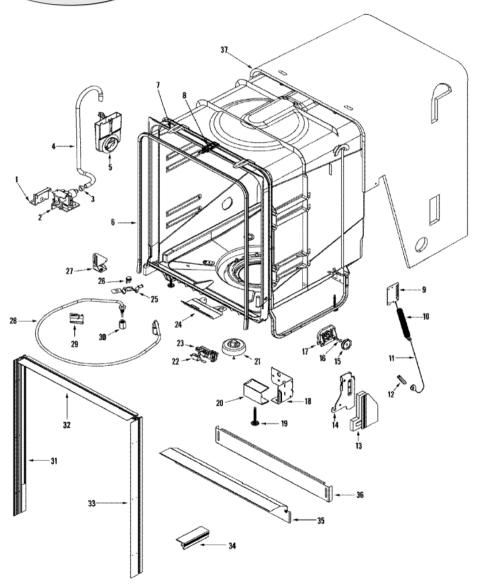




1	99002905	CAP, RACK (DARK GRAY) (S/P)
1	99003206	RACK ASSEMBLY (UPR) (S/P)
1	99003206	RACK ASSEMBLY (UPR) (S/P)
2	99002853	SNUGGER, RACK (S/P)
3	99002712	VARILOCK (REAR) (S/P)
4	99002715	SPRING, VARILOCK (S/P)
5	99002714	CUP, VARILOCK (S/P)
6	99002713	SUPPORT, VARILOCK (S/P)
7	99002711	VARILOCK (FRT) (S/P)
8	99002621	TRACK, RACK (S/P)
8	99003475	STOP, RACK (GRAY) (S/P)
9	99002947	WHEEL, TUB (S/P)
9	99002343	SHAFT, TUB WHEEL (S/P)
9	Y912798	WASHER, TUB WHEEL (S/P)
10	99002696	CLIP, CUP (BLUE) (S/P)
11	99002740	SCREW, TRUSS HEAD (10-18X.75) (S/P)
11	99002624	ARM, WASH (UPR) (S/P)
12	99002669	CLIP, UPR WASH MANIFOLD (FRT) (S/P)
13	99002945	CLIP, UPR WASH MANIFOLD (BACK) (S/P)
14	99002679	WASH MANIFOLD ASSY (UPR) (S/P)
15	99002710	LATCH, FOLD AWAY TINE (S/P)
16	99003496	TINE, FOLD AWAY (LT) (S/P)
17	99003496	TINE, FOLD AWAY (RT) (S/P)
18	99002709	PIVOT, FOLD AWAY TINE (S/P)
19	99002716	SHELF, CUP (UPR-SHORT) (S/P)
20	99002782	DESCONTINUADO
20	99003585	RACK ADJUSTER ASSEMBLY (RT) (S/P)
20	99003008	RACK ADJUSTER ASSEMBLY (LT) (S/P)
20	99002783	DESCONTINUADO
20	99003010	SCREW (T15) 8-18 X .500 (S/P)
20	99003011	COVER, RACK ADJUSTER (GRAY) (S/P)
20	99003020	STABILIZER, RACK ADJUSTER (S/P)
20	99003178	LEVER, ADJUSTER (BLUE) (S/P)



MDB9600AWW TUB





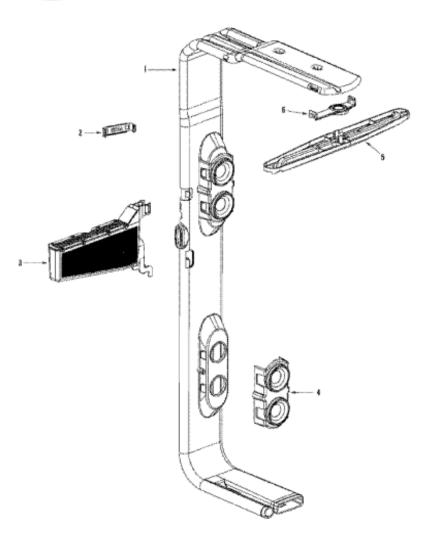
MDB9600AWW TUB

1 99002601 SCREW 10-32X.400 (T-20 HEAD) (S/P) 1 99002629 BRACKET, WATER VALVE (S/P) 2 99002975 VALVE, WATER (S/P) 2 99002975 VALVE, WATER (S/P) 2 99002628 VALVE, WATER (S/P) 3 911856 CLAMP, SPRING (S/P) 4 99002852 HOSE, INJECTOR (S/P) 5 99002645 INLET, AIRWATER INLET (S/P) 5 99002646 SEAL, AIRWATER INLET (S/P) 5 99002867 FOAM INSERT, AIRWATER INLET (S/P) 5 99002948 COVER, AIRWATER INLET (S/P) 5 99002955 FOAM BLOCK, AIRWATER INLET (S/P) 6 99002955 FOAM BLOCK, AIRWATER INLET (S/P) 6 9900258 SEAL, DOOR (S/P) 7 99002648 BRACKET, CABINET MOUNTING (S/P) 8 99002601 SCREW 10-32X.400 (T-20 HEAD) (S/P) 9 99002610 BRACKET, SPRING ADJUSTMENT (S/P) 9 99002601 SCREW 10-32X.400 (T-20 HEAD) (S/P) 10 99002598 SPRING, DOOR (S/P) 11 99003446 CABLE, DOOR (S/P) 12 99003446 LINK, DOOR CABLE (S/P) 13 99003306 BACKER, HINGE SEAL (RT) (S/P) 14 99002927 SUPPORT, HINGE (RT) (S/P) 15 99002601 SCREW 10-32X.400 (T-20 HEAD) (S/P) 16 99002601 SCREW 10-32X.400 (T-20 HEAD) (S/P) 17 99002601 SCREW 10-32X.400 (T-20 HEAD) (S/P) 18 99002601 SCREW 10-32X.400 (T-20 HEAD) (S/P) 19 90002601 SCREW 10-32X.400 (T-20 HEAD) (S/P) 19 99002601 SCREW 10-32X.400 (T-20 HEAD) (S/P) 17 99002601 SCREW 10-32X.400 (T-20 HEAD) (S/P) 18 99002601 SCREW 10-32X.400 (T-20 HEAD) (S/P) 18 99002601 SCREW 10-32X.400 (T-20 HEAD) (S/P) 18 99002601 SCREW 10-32X.400 (T-20 HEAD) (S/P)			
2 99002553 SCREW-No.8X7/16 HEX WASHER HEAD (S/P) 2 99002975 VALVE, WATER (S/P) 3 911856 CLAMP, SPRING (S/P) 4 99002852 HOSE, INLECTOR (S/P) 5 99002645 INLET, AIRWATER (S/P) 5 99002646 SEAL, AIRWATER INLET (S/P) 5 99002867 FOAM INSERT, AIRWATER INLET (S/P) 5 99002948 COVER, AIRWATER INLET (S/P) 5 99002955 FOAM BLOCK, AIRWATER INLET (S/P) 6 99002954 FELT, AIRWATER INLET (S/P) 6 99002588 SEAL, DOOR (S/P) 7 99002648 BRACKET, CABINET MOUNTING (S/P) 8 99002601 SCREW 10-32X.400 (T-20 HEAD) (S/P) 9 99002601 SCREW 10-32X.400 (T-20 HEAD) (S/P) 10 99002598 SPRING, DOOR (S/P) 11 99003446 CABLE, DOOR (S/P) 12 99003446 LINK, DOOR CABLE (S/P) 13 99003307 BACKER, HINGE SEAL (RT) (S/P) 14 99002927 SUPPORT, HINGE (RT) (S/P) 15 99002601 SCREW 10-32X.400 (T-20 HEAD) (S/P) 16 99002928 SUPPORT, HINGE (RT) (S/P) 17 99002601 SCREW 10-32X.400 (T-20 HEAD) (S/P) 18 99003006 BACKER, HINGE SEAL (RT) (S/P) 19 90002598 SPRING, DOOR (S/P) 11 9900346 LINK, DOOR CABLE (S/P) 13 99003307 BACKER, HINGE SEAL (RT) (S/P) 14 99002927 SUPPORT, HINGE (RT) (S/P) 15 99002601 SCREW 10-32X.400 (T-20 HEAD) (S/P) 16 99002601 SCREW 10-32X.400 (T-20 HEAD) (S/P) 17 99002601 SCREW 10-32X.400 (T-20 HEAD) (S/P) 18 99002601 SCREW 10-32X.400 (T-20 HEAD) (S/P) 19 9002601 SCREW 10-32X.400 (T-20 HEAD) (S/P) 19 9002601 SCREW 10-32X.400 (T-20 HEAD) (S/P) 10 99002601 SCREW 10-32X.400 (T-20 HEAD) (S/P) 17 99002601 SCREW 10-32X.400 (T-20 HEAD) (S/P) 18 99002601 SCREW 10-32X.400 (T-20 HEAD) (S/P) 19 99002601 SCREW 10-32X.400 (T-20 HEAD) (S/P) 17 99002601 SCREW 10-32X.400 (T-20 HEAD) (S/P) 18 99002601 SCREW 10-32X.400 (T-20 HEAD) (S/P)	1	99002601	SCREW 10-32X.400 (T-20 HEAD) (S/P)
2 99002975 VALVE, WATER (S/P) 2 99002628 VALVE, WATER (S/P) 3 911856 CLAMP, SPRING (S/P) 4 99002852 HOSE, INJECTOR (S/P) 5 99002645 INLET, AIRWATER INLET (S/P) 5 99002646 SEAL, AIRWATER INLET (S/P) 5 99002867 FOAM INSERT, AIRWATER INLET (S/P) 5 99002948 COVER, AIRWATER INLET (S/P) 5 99002955 FOAM BLOCK, AIRWATER INLET (S/P) 6 99002954 FELT, AIRWATER INLET (S/P) 6 99002588 SEAL, DOOR (S/P) 7 99002648 BRACKET, CABINET MOUNTING (S/P) 8 99002601 SCREW 10-32X.400 (T-20 HEAD) (S/P) 8 99002601 BRACKET, SPRING ADJUSTMENT (S/P) 9 99002601 SCREW 10-32X.400 (T-20 HEAD) (S/P) 10 99002598 SPRING, DOOR (S/P) 11 99003446 CABLE, DOOR (S/P) 12 99003446 LINK, DOOR CABLE (S/P) 13 99003307 BACKER, HINGE SEAL (RT) (S/P) 14 99002928 SUPPORT, HINGE (RT) (S/P) 14 99002928 SUPPORT, HINGE (RT) (S/P) 15 99002601 SCREW 10-32X.400 (T-20 HEAD) (S/P) 16 99002601 SCREW 10-32X.400 (T-20 HEAD) (S/P) 17 99002601 SCREW 10-32X.400 (T-20 HEAD) (S/P) 18 9900306 BACKER, HINGE SEAL (RT) (S/P) 19 9003006 BACKER, HINGE SEAL (RT) (S/P) 19 9002608 ROLLER, CABLE BRACKET (S/P) 17 99002609 SHOULDER BOLT, CABLE BRACKET (S/P) 18 99002607 BRACKET, JUNCTION BOX SUPPORT (S/P)	1	99002629	BRACKET, WATER VALVE (S/P)
2 99002628 VALVE, WATER (S/P) 3 911856 CLAMP, SPRING (S/P) 4 99002852 HOSE, INJECTOR (S/P) 5 99002645 INLET, AIR/WATER (S/P) 5 99002646 SEAL, AIR/WATER INLET (S/P) 5 99002867 FOAM INSERT, AIR/WATER INLET (S/P) 5 99002948 COVER, AIR/WATER INLET (S/P) 5 99002955 FOAM BLOCK, AIR/WATER INLET (S/P) 5 99002954 FELT, AIR/WATER INLET (S/P) 6 99002588 SEAL, DOOR (S/P) 7 99002648 BRACKET, CABINET MOUNTING (S/P) 8 99002601 SCREW 10-32X.400 (T-20 HEAD) (S/P) 8 99002601 BRACKET, SPRING ADJUSTMENT (S/P) 9 99002601 SCREW 10-32X.400 (T-20 HEAD) (S/P) 10 99002598 SPRING, DOOR (S/P) 11 99003446 CABLE, DOOR (S/P) 12 99003446 CABLE, DOOR (S/P) 13 99003307 BACKER, HINGE SEAL (RT) (S/P) 14 99002927 SUPPORT, HINGE (RT) (S/P) 15 99002601 SCREW 10-32X.400 (T-20 HEAD) (S/P) 14 99002928 SUPPORT, HINGE (RT) (S/P) 15 99002601 SCREW 10-32X.400 (T-20 HEAD) (S/P) 16 99002609 SHOULDER BOLT, CABLE BRACKET (S/P) 17 99002601 SCREW 10-32X.400 (T-20 HEAD) (S/P) 18 99002607 BRACKET, CABLE BRACKET (S/P) 19 9002607 BRACKET, CABLE (S/P) 17 99002607 BRACKET, JUNCTION BOX SUPPORT (S/P)		99002553	SCREW-No.8X7/16 HEX WASHER HEAD (S/P)
3 911856 CLAMP, SPRING (S/P) 4 99002852 HOSE, INJECTOR (S/P) 5 99002645 INLET, AIRWATER (S/P) 5 99002646 SEAL, AIRWATER INLET (S/P) 5 99002867 FOAM INSERT, AIRWATER INLET (S/P) 5 99002948 COVER, AIRWATER INLET (S/P) 5 99002955 FOAM BLOCK, AIRWATER INLET (S/P) 5 99002954 FELT, AIRWATER INLET (S/P) 6 99002588 SEAL, DOOR (S/P) 7 99002648 BRACKET, CABINET MOUNTING (S/P) 8 99002601 SCREW 10-32X.400 (T-20 HEAD) (S/P) 9 99002610 BRACKET, SPRING ADJUSTMENT (S/P) 9 99002601 SCREW 10-32X.400 (T-20 HEAD) (S/P) 10 99002598 SPRING, DOOR (S/P) 11 99003446 CABLE, DOOR (S/P) 12 99003446 LINK, DOOR CABLE (S/P) 13 99003306 BACKER, HINGE SEAL (RT) (S/P) 14 99002927 SUPPORT, HINGE (RT) (S/P) 15 99002601 SCREW 10-32X.400 (T-20 HEAD) (S/P) 16 99002601 SCREW 10-32X.400 (T-20 HEAD) (S/P) 17 99002601 SCREW 10-32X.400 (T-20 HEAD) (S/P) 18 99003006 BACKER, HINGE SEAL (RT) (S/P) 19 9003006 BACKER, HINGE SEAL (RT) (S/P) 10 99002601 SCREW 10-32X.400 (T-20 HEAD) (S/P) 11 99002601 SCREW 10-32X.400 (T-20 HEAD) (S/P) 11 99002601 SCREW 10-32X.400 (T-20 HEAD) (S/P) 12 99002601 SCREW 10-32X.400 (T-20 HEAD) (S/P) 13 99002601 SCREW 10-32X.400 (T-20 HEAD) (S/P) 14 99002601 SCREW 10-32X.400 (T-20 HEAD) (S/P) 15 99002607 BRACKET, CABLE BRACKET (S/P) 16 99002607 BRACKET, CABLE BRACKET (S/P) 17 99002607 BRACKET, CABLE (S/P)	2	99002975	VALVE, WATER (S/P)
4 99002852 HOSE, INJECTOR (S/P) 5 99002645 INLET, AIR/WATER (S/P) 5 99002646 SEAL, AIR/WATER INLET (S/P) 5 99002867 FOAM INSERT, AIR/WATER INLET (S/P) 5 99002948 COVER, AIR/WATER INLET (S/P) 5 99002955 FOAM BLOCK, AIR/WATER INLET (S/P) 6 99002588 SEAL, DOOR (S/P) 7 99002648 BRACKET, CABINET MOUNTING (S/P) 8 99002601 SCREW 10-32X.400 (T-20 HEAD) (S/P) 8 99002644 STRIKER, DOOR (S/P) 9 99002601 BRACKET, SPRING ADJUSTMENT (S/P) 9 99002601 SCREW 10-32X.400 (T-20 HEAD) (S/P) 10 99002598 SPRING, DOOR (S/P) 11 99003446 CABLE, DOOR (S/P) 12 99003446 LINK, DOOR CABLE (S/P) 13 99003307 BACKER, HINGE SEAL (RT) (S/P) 14 99002927 SUPPORT, HINGE (RT) (S/P) 14 99002928 SUPPORT, HINGE (RT) (S/P) 14 99002601 SCREW 10-32X.400 (T-20 HEAD) (S/P) 15 99002608 ROLLER, CABLE BRACKET	2	99002628	VALVE, WATER (S/P)
5 99002645 INLET, AIRWATER (S/P) 5 99002646 SEAL, AIRWATER INLET (S/P) 5 99002867 FOAM INSERT, AIRWATER INLET (S/P) 5 99002948 COVER, AIRWATER INLET (S/P) 5 99002955 FOAM BLOCK, AIRWATER INLET (S/P) 6 9900254 FELT, AIRWATER INLET (S/P) 6 99002588 SEAL, DOOR (S/P) 7 99002648 BRACKET, CABINET MOUNTING (S/P) 8 99002601 SCREW 10-32X.400 (T-20 HEAD) (S/P) 8 99002644 STRIKER, DOOR (S/P) 9 99002610 BRACKET, SPRING ADJUSTMENT (S/P) 9 99002601 SCREW 10-32X.400 (T-20 HEAD) (S/P) 10 99002598 SPRING, DOOR (S/P) 11 99003446 LINK, DOOR CABLE (S/P) 12 99003446 LINK, DOOR CABLE (S/P) 13 99003307 BACKER, HINGE SEAL (RT) (S/P) 14 99002927 SUPPORT, HINGE (RT) (S/P) 14 99002928 SUPPORT, HINGE (LT) (S/P) 15 99002608 ROLLER, CABLE BRACKET (S	3	911856	CLAMP, SPRING (S/P)
5 99002646 SEAL, AIR/WATER INLET (S/P) 5 99002867 FOAM INSERT, AIR/WATER INLET (S/P) 5 99002948 COVER, AIR/WATER INLET (S/P) 5 99002955 FOAM BLOCK, AIR/WATER INLET (S/P) 6 99002588 SEAL, DOOR (S/P) 7 99002648 BRACKET, CABINET MOUNTING (S/P) 8 99002601 SCREW 10-32X.400 (T-20 HEAD) (S/P) 8 99002601 SCREW 10-32X.400 (T-20 HEAD) (S/P) 9 99002601 SCREW 10-32X.400 (T-20 HEAD) (S/P) 10 99002598 SPRING, DOOR (S/P) 11 99003446 CABLE, DOOR (S/P) 12 99003446 LINK, DOOR CABLE (S/P) 13 99003307 BACKER, HINGE SEAL (RT) (S/P) 14 99002927 SUPPORT, HINGE (RT) (S/P) 14 99002928 SUPPORT, HINGE (LT) (S/P) 15 99002608 ROLLER, CABLE BRACKET (S/P) <t< td=""><td>4</td><td>99002852</td><td>HOSE, INJECTOR (S/P)</td></t<>	4	99002852	HOSE, INJECTOR (S/P)
5 99002867 FOAM INSERT, AIRWATER INLET (S/P) 5 99002948 COVER, AIRWATER INLET (S/P) 5 99002955 FOAM BLOCK, AIRWATER INLET (S/P) 6 99002954 FELT, AIRWATER INLET (S/P) 6 99002588 SEAL, DOOR (S/P) 7 99002648 BRACKET, CABINET MOUNTING (S/P) 8 99002601 SCREW 10-32X.400 (T-20 HEAD) (S/P) 9 99002644 STRIKER, DOOR (S/P) 9 99002601 BRACKET, SPRING ADJUSTMENT (S/P) 9 99002601 SCREW 10-32X.400 (T-20 HEAD) (S/P) 10 99002598 SPRING, DOOR (S/P) 11 99003446 LINK, DOOR CABLE (S/P) 12 99003446 LINK, DOOR CABLE (S/P) 13 99003307 BACKER, HINGE SEAL (RT) (S/P) 14 99002927 SUPPORT, HINGE (RT) (S/P) 14 99002908 SUPPORT, HINGE (LT) (S/P) 14 99002601 SCREW 10-32X.400 (T-20 HEAD) (S/P) 15 99002608 ROLLER, CABLE BRACKET (S/P) 16 99002607 BRACKET		99002645	INLET, AIR/WATER (S/P)
5 99002948 COVER, AIRWATER INLET (S/P) 5 99002955 FOAM BLOCK, AIRWATER INLET (S/P) 6 99002954 FELT, AIRWATER INLET (S/P) 6 99002588 SEAL, DOOR (S/P) 7 99002648 BRACKET, CABINET MOUNTING (S/P) 8 99002601 SCREW 10-32X.400 (T-20 HEAD) (S/P) 9 99002610 BRACKET, SPRING ADJUSTMENT (S/P) 9 99002601 SCREW 10-32X.400 (T-20 HEAD) (S/P) 10 99002598 SPRING, DOOR (S/P) 11 99003446 LINK, DOOR CABLE (S/P) 12 99003446 LINK, DOOR CABLE (S/P) 13 99003307 BACKER, HINGE SEAL (RT) (S/P) 14 99002927 SUPPORT, HINGE (RT) (S/P) 14 99002928 SUPPORT, HINGE (LT) (S/P) 14 99002601 SCREW 10-32X.400 (T-20 HEAD) (S/P) 15 99002608 ROLLER, CABLE BRACKET (S/P) 16 99002609 SHOULDER BOLT, CABLE BRACKET (S/P) 17 99002601 SCREW 10-32X.400 (T-20 HEAD) (S/P) 17 99002607		99002646	SEAL, AIR/WATER INLET (S/P)
5 99002955 FOAM BLOCK, AIR/WATER INLET (S/P) 5 99002954 FELT, AIR/WATER INLET (S/P) 6 99002588 SEAL, DOOR (S/P) 7 99002648 BRACKET, CABINET MOUNTING (S/P) 8 99002601 SCREW 10-32X.400 (T-20 HEAD) (S/P) 9 99002610 BRACKET, SPRING ADJUSTMENT (S/P) 9 99002601 SCREW 10-32X.400 (T-20 HEAD) (S/P) 10 99002598 SPRING, DOOR (S/P) 11 99003446 CABLE, DOOR (S/P) 12 99003446 LINK, DOOR CABLE (S/P) 13 99003307 BACKER, HINGE SEAL (RT) (S/P) 14 99002927 SUPPORT, HINGE (RT) (S/P) 14 99002928 SUPPORT, HINGE (LT) (S/P) 14 99002601 SCREW 10-32X.400 (T-20 HEAD) (S/P) 15 99002608 ROLLER, CABLE BRACKET (S/P) 16 99002609 SHOULDER BOLT, CABLE BRACKET (S/P)	5	99002867	FOAM INSERT, AIR/WATER INLET (S/P)
5 99002954 FELT, AIRWATER INLET (S/P) 6 99002588 SEAL, DOOR (S/P) 7 99002648 BRACKET, CABINET MOUNTING (S/P) 8 99002601 SCREW 10-32X.400 (T-20 HEAD) (S/P) 9 99002610 BRACKET, SPRING ADJUSTMENT (S/P) 9 99002601 SCREW 10-32X.400 (T-20 HEAD) (S/P) 10 99002598 SPRING, DOOR (S/P) 11 99003446 CABLE, DOOR (S/P) 12 99003446 LINK, DOOR CABLE (S/P) 13 99003307 BACKER, HINGE SEAL (RT) (S/P) 14 99002927 SUPPORT, HINGE (RT) (S/P) 14 99002928 SUPPORT, HINGE (LT) (S/P) 14 99002601 SCREW 10-32X.400 (T-20 HEAD) (S/P) 15 99002608 ROLLER, CABLE BRACKET (S/P) 16 99002609 SHOULDER BOLT, CABLE BRACKET (S/P) 17 99002601 SCREW 10-32X.400 (T-20 HEAD) (S/P) 17 99002607 BRACKET, CABLE (S/P) 18 99002637 BRACKET, JUNCTION BOX SUPPORT (S/P)	5	99002948	COVER, AIR/WATER INLET (S/P)
6 99002588 SEAL, DOOR (S/P) 7 99002648 BRACKET, CABINET MOUNTING (S/P) 8 99002601 SCREW 10-32X.400 (T-20 HEAD) (S/P) 8 99002644 STRIKER, DOOR (S/P) 9 99002610 BRACKET, SPRING ADJUSTMENT (S/P) 9 99002601 SCREW 10-32X.400 (T-20 HEAD) (S/P) 10 99002598 SPRING, DOOR (S/P) 11 99003446 CABLE, DOOR (S/P) 12 99003446 LINK, DOOR CABLE (S/P) 13 99003307 BACKER, HINGE SEAL (RT) (S/P) 14 99002927 SUPPORT, HINGE (RT) (S/P) 14 99002928 SUPPORT, HINGE (RT) (S/P) 14 99002601 SCREW 10-32X.400 (T-20 HEAD) (S/P) 15 99002608 ROLLER, CABLE BRACKET (S/P) 16 99002609 SHOULDER BOLT, CABLE BRACKET (S/P) 17 99002601 SCREW 10-32X.400 (T-20 HEAD) (S/P) 18 99002637 BRACKET, JUNCTION BOX SUPPORT (S/P)	5	99002955	FOAM BLOCK, AIR/WATER INLET (S/P)
7 99002648 BRACKET, CABINET MOUNTING (S/P) 8 99002601 SCREW 10-32X.400 (T-20 HEAD) (S/P) 8 99002644 STRIKER, DOOR (S/P) 9 99002610 BRACKET, SPRING ADJUSTMENT (S/P) 9 99002601 SCREW 10-32X.400 (T-20 HEAD) (S/P) 10 99002598 SPRING, DOOR (S/P) 11 99003446 CABLE, DOOR (S/P) 12 99003446 LINK, DOOR CABLE (S/P) 13 99003307 BACKER, HINGE SEAL (RT) (S/P) 14 99002927 SUPPORT, HINGE (RT) (S/P) 14 99002928 SUPPORT, HINGE (LT) (S/P) 14 99002601 SCREW 10-32X.400 (T-20 HEAD) (S/P) 15 99002608 ROLLER, CABLE BRACKET (S/P) 16 99002609 SHOULDER BOLT, CABLE BRACKET (S/P) 17 99002601 SCREW 10-32X.400 (T-20 HEAD) (S/P) 17 99002607 BRACKET, CABLE (S/P) 18 99002637 BRACKET, JUNCTION BOX SUPPORT (S/P)	5	99002954	FELT, AIR/WATER INLET (S/P)
8 99002601 SCREW 10-32X.400 (T-20 HEAD) (S/P) 8 99002644 STRIKER, DOOR (S/P) 9 99002610 BRACKET, SPRING ADJUSTMENT (S/P) 9 99002601 SCREW 10-32X.400 (T-20 HEAD) (S/P) 10 99002598 SPRING, DOOR (S/P) 11 99003446 CABLE, DOOR (S/P) 12 99003446 LINK, DOOR CABLE (S/P) 13 99003307 BACKER, HINGE SEAL (RT) (S/P) 14 99002927 SUPPORT, HINGE (RT) (S/P) 14 99002928 SUPPORT, HINGE (LT) (S/P) 14 99002601 SCREW 10-32X.400 (T-20 HEAD) (S/P) 15 99002608 ROLLER, CABLE BRACKET (S/P) 16 99002609 SHOULDER BOLT, CABLE BRACKET (S/P) 17 99002601 SCREW 10-32X.400 (T-20 HEAD) (S/P) 17 99002607 BRACKET, CABLE (S/P) 18 99002637 BRACKET, JUNCTION BOX SUPPORT (S/P)	6	99002588	SEAL, DOOR (S/P)
8 99002644 STRIKER, DOOR (S/P) 9 99002610 BRACKET, SPRING ADJUSTMENT (S/P) 9 99002601 SCREW 10-32X.400 (T-20 HEAD) (S/P) 10 99002598 SPRING, DOOR (S/P) 11 99003446 CABLE, DOOR (S/P) 12 99003446 LINK, DOOR CABLE (S/P) 13 99003307 BACKER, HINGE SEAL (RT) (S/P) 14 99002927 SUPPORT, HINGE (RT) (S/P) 14 99002928 SUPPORT, HINGE (LT) (S/P) 14 99002601 SCREW 10-32X.400 (T-20 HEAD) (S/P) 15 99002608 ROLLER, CABLE BRACKET (S/P) 16 99002609 SHOULDER BOLT, CABLE BRACKET (S/P) 17 99002601 SCREW 10-32X.400 (T-20 HEAD) (S/P) 17 99002607 BRACKET, CABLE (S/P) 18 99002637 BRACKET, JUNCTION BOX SUPPORT (S/P)	7	99002648	BRACKET, CABINET MOUNTING (S/P)
9 99002610 BRACKET, SPRING ADJUSTMENT (S/P) 9 99002601 SCREW 10-32X.400 (T-20 HEAD) (S/P) 10 99002598 SPRING, DOOR (S/P) 11 99003446 CABLE, DOOR (S/P) 12 99003446 LINK, DOOR CABLE (S/P) 13 99003307 BACKER, HINGE SEAL (RT) (S/P) 14 99002927 SUPPORT, HINGE (RT) (S/P) 14 99002928 SUPPORT, HINGE (LT) (S/P) 14 99002601 SCREW 10-32X.400 (T-20 HEAD) (S/P) 15 99002608 ROLLER, CABLE BRACKET (S/P) 16 99002609 SHOULDER BOLT, CABLE BRACKET (S/P) 17 99002607 BRACKET, CABLE (S/P) 18 99002637 BRACKET, JUNCTION BOX SUPPORT (S/P)	8	99002601	SCREW 10-32X.400 (T-20 HEAD) (S/P)
9 99002601 SCREW 10-32X.400 (T-20 HEAD) (S/P) 10 99002598 SPRING, DOOR (S/P) 11 99003446 CABLE, DOOR (S/P) 12 99003446 LINK, DOOR CABLE (S/P) 13 99003307 BACKER, HINGE SEAL (RT) (S/P) 14 99002927 SUPPORT, HINGE (RT) (S/P) 14 99002928 SUPPORT, HINGE (LT) (S/P) 14 99002601 SCREW 10-32X.400 (T-20 HEAD) (S/P) 15 99002608 ROLLER, CABLE BRACKET (S/P) 16 99002609 SHOULDER BOLT, CABLE BRACKET (S/P) 17 99002607 BRACKET, CABLE (S/P) 18 99002637 BRACKET, JUNCTION BOX SUPPORT (S/P)	8	99002644	STRIKER, DOOR (S/P)
10 99002598 SPRING, DOOR (S/P) 11 99003446 CABLE, DOOR (S/P) 12 99003446 LINK, DOOR CABLE (S/P) 13 99003307 BACKER, HINGE SEAL (RT) (S/P) 13 99003306 BACKER, HINGE SEAL (LT) (S/P) 14 99002927 SUPPORT, HINGE (RT) (S/P) 14 99002928 SUPPORT, HINGE (LT) (S/P) 14 99002601 SCREW 10-32X.400 (T-20 HEAD) (S/P) 15 99002608 ROLLER, CABLE BRACKET (S/P) 16 99002609 SHOULDER BOLT, CABLE BRACKET (S/P) 17 99002601 SCREW 10-32X.400 (T-20 HEAD) (S/P) 17 99002607 BRACKET, CABLE (S/P) 18 99002637 BRACKET, JUNCTION BOX SUPPORT (S/P)	9	99002610	BRACKET, SPRING ADJUSTMENT (S/P)
11 99003446 CABLE, DOOR (S/P) 12 99003446 LINK, DOOR CABLE (S/P) 13 99003307 BACKER, HINGE SEAL (RT) (S/P) 13 99003306 BACKER, HINGE SEAL (LT) (S/P) 14 99002927 SUPPORT, HINGE (RT) (S/P) 14 99002928 SUPPORT, HINGE (LT) (S/P) 14 99002601 SCREW 10-32X.400 (T-20 HEAD) (S/P) 15 99002608 ROLLER, CABLE BRACKET (S/P) 16 99002609 SHOULDER BOLT, CABLE BRACKET (S/P) 17 99002601 SCREW 10-32X.400 (T-20 HEAD) (S/P) 17 99002607 BRACKET, CABLE (S/P) 18 99002637 BRACKET, JUNCTION BOX SUPPORT (S/P)	9	99002601	SCREW 10-32X.400 (T-20 HEAD) (S/P)
12 99003446 LINK, DOOR CABLE (S/P) 13 99003307 BACKER, HINGE SEAL (RT) (S/P) 13 99003306 BACKER, HINGE SEAL (LT) (S/P) 14 99002927 SUPPORT, HINGE (RT) (S/P) 14 99002928 SUPPORT, HINGE (LT) (S/P) 14 99002601 SCREW 10-32X.400 (T-20 HEAD) (S/P) 15 99002608 ROLLER, CABLE BRACKET (S/P) 16 99002609 SHOULDER BOLT, CABLE BRACKET (S/P) 17 99002601 SCREW 10-32X.400 (T-20 HEAD) (S/P) 17 99002607 BRACKET, CABLE (S/P) 18 99002637 BRACKET, JUNCTION BOX SUPPORT (S/P)	10	99002598	SPRING, DOOR (S/P)
13 99003307 BACKER, HINGE SEAL (RT) (S/P) 13 99003306 BACKER, HINGE SEAL (LT) (S/P) 14 99002927 SUPPORT, HINGE (RT) (S/P) 14 99002928 SUPPORT, HINGE (LT) (S/P) 14 99002601 SCREW 10-32X.400 (T-20 HEAD) (S/P) 15 99002608 ROLLER, CABLE BRACKET (S/P) 16 99002609 SHOULDER BOLT, CABLE BRACKET (S/P) 17 99002601 SCREW 10-32X.400 (T-20 HEAD) (S/P) 17 99002607 BRACKET, CABLE (S/P) 18 99002637 BRACKET, JUNCTION BOX SUPPORT (S/P)	11	99003446	CABLE, DOOR (S/P)
13 99003306 BACKER, HINGE SEAL (LT) (S/P) 14 99002927 SUPPORT, HINGE (RT) (S/P) 14 99002928 SUPPORT, HINGE (LT) (S/P) 14 99002601 SCREW 10-32X.400 (T-20 HEAD) (S/P) 15 99002608 ROLLER, CABLE BRACKET (S/P) 16 99002609 SHOULDER BOLT, CABLE BRACKET (S/P) 17 99002601 SCREW 10-32X.400 (T-20 HEAD) (S/P) 17 99002607 BRACKET, CABLE (S/P) 18 99002637 BRACKET, JUNCTION BOX SUPPORT (S/P)	12	99003446	LINK, DOOR CABLE (S/P)
14 99002927 SUPPORT, HINGE (RT) (S/P) 14 99002928 SUPPORT, HINGE (LT) (S/P) 14 99002601 SCREW 10-32X.400 (T-20 HEAD) (S/P) 15 99002608 ROLLER, CABLE BRACKET (S/P) 16 99002609 SHOULDER BOLT, CABLE BRACKET (S/P) 17 99002601 SCREW 10-32X.400 (T-20 HEAD) (S/P) 17 99002607 BRACKET, CABLE (S/P) 18 99002637 BRACKET, JUNCTION BOX SUPPORT (S/P)	13	99003307	BACKER, HINGE SEAL (RT) (S/P)
14 99002928 SUPPORT, HINGE (LT) (S/P) 14 99002601 SCREW 10-32X.400 (T-20 HEAD) (S/P) 15 99002608 ROLLER, CABLE BRACKET (S/P) 16 99002609 SHOULDER BOLT, CABLE BRACKET (S/P) 17 99002601 SCREW 10-32X.400 (T-20 HEAD) (S/P) 17 99002607 BRACKET, CABLE (S/P) 18 99002637 BRACKET, JUNCTION BOX SUPPORT (S/P)	13	99003306	BACKER, HINGE SEAL (LT) (S/P)
14 99002601 SCREW 10-32X.400 (T-20 HEAD) (S/P) 15 99002608 ROLLER, CABLE BRACKET (S/P) 16 99002609 SHOULDER BOLT, CABLE BRACKET (S/P) 17 99002601 SCREW 10-32X.400 (T-20 HEAD) (S/P) 17 99002607 BRACKET, CABLE (S/P) 18 99002637 BRACKET, JUNCTION BOX SUPPORT (S/P)	14	99002927	SUPPORT, HINGE (RT) (S/P)
15 99002608 ROLLER, CABLE BRACKET (S/P) 16 99002609 SHOULDER BOLT, CABLE BRACKET (S/P) 17 99002601 SCREW 10-32X.400 (T-20 HEAD) (S/P) 17 99002607 BRACKET, CABLE (S/P) 18 99002637 BRACKET, JUNCTION BOX SUPPORT (S/P)		99002928	SUPPORT, HINGE (LT) (S/P)
16 99002609 SHOULDER BOLT, CABLE BRACKET (S/P) 17 99002601 SCREW 10-32X.400 (T-20 HEAD) (S/P) 17 99002607 BRACKET, CABLE (S/P) 18 99002637 BRACKET, JUNCTION BOX SUPPORT (S/P)	14	99002601	SCREW 10-32X.400 (T-20 HEAD) (S/P)
17 99002601 SCREW 10-32X.400 (T-20 HEAD) (S/P) 17 99002607 BRACKET, CABLE (S/P) 18 99002637 BRACKET, JUNCTION BOX SUPPORT (S/P)	15	99002608	ROLLER, CABLE BRACKET (S/P)
17 99002607 BRACKET, CABLE (S/P) 18 99002637 BRACKET, JUNCTION BOX SUPPORT (S/P)	16	99002609	SHOULDER BOLT, CABLE BRACKET (S/P)
18 99002637 BRACKET, JUNCTION BOX SUPPORT (S/P)		99002601	SCREW 10-32X.400 (T-20 HEAD) (S/P)
	17	99002607	BRACKET, CABLE (S/P)
18 99002601 SCREW 10-32X.400 (T-20 HEAD) (S/P)	18	99002637	BRACKET, JUNCTION BOX SUPPORT (S/P)
	18	99002601	SCREW 10-32X.400 (T-20 HEAD) (S/P)

19	99002635	LEG, LEVELING (S/P)
20	99002638	COVER, JUNCTION BOX (S/P)
20	912365	SCREW (S/P)
21	99003080	FLOAT (S/P)
22	99002631	SWITCH, FLOAT (S/P)
23	99002943	PLATE, SWITCH MOUNTING (S/P)
23	99002749	SCREW, STEEL HEX HD PLASITE (S/P)
24	99002749	SCREW, STEEL HEX HD PLASITE (S/P)
24	99002862	SHIELD, TUB (S/P)
24	99002855	CLAMP, HARNESS (S/P)
24	99002858	CLIP, TINNERMAN (S/P)
25	99002634	CLIP, THERMOSTAT (S/P)
26	99002633	THERMOSTAT, LIMITING (S/P)
27	99002601	SCREW 10-32X.400 (T-20 HEAD) (S/P)
27	99002636	BRACKET, SUPPORT (LT) (S/P)
28	99002971	HEATER (S/P)
28	99002971	HEATER (W/GASKET) (S/P)
28	99002973	GASKET, HEATER (S/P)
29	99002626	BRACKET, HEATER SUPPORT (S/P)
30	99003771	NUT, HEATER (S/P)
30	Y913079	O-RING, HEATER (S/P)
30	99002627	NUT, HEATER (S/P)
31	99003306	STRIP, TRIM/MOUNTING (LT) (S/P)
31	99002692	SCREW, TRIM MOUNTING (S/P)
32	99002723	STRIP, TRIM/MOUNTING (TOP) (S/P)
33	99003307	STRIP, TRIM/MOUNTING (RT) (S/P)
33	99002692	SCREW, TRIM MOUNTING (S/P)
34	99002702	GAP SEAL, TOE KICK (BSQ) (S/P)
35	99002860	SUPPORT, FRONT (W/SEALS)(WHT) (S/P)
35	99001194	SCREW, ACCESS PANEL (S/P)
36	99001194	SCREW, ACCESS PANEL (S/P)
36	99002766	PANEL, TOE (W/DAMPER-WHT) (S/P)
36	99002698	SOUND SEAL, TOE PANEL (WHT) (S/P)
37	99002640	FASTENER, INSULATION (S/P)
37	99002695	INSULATION, TUB (S/P)



MDB9600AWW WATER DISTRIBUTION ASSEMBLY





MDB9600AWW WATER DISTRIBUTION ASSEMBLY

1	99002738	MANIFOLD, MAIN MULTI-LEVEL (S/P)
2	99002643	BRACKET, MANIFOLD MOUNTING (S/P)
3	99002846	FILTER, OVER-PRESSURE (W/CVR) (S/P)
4	99002674	STATION, DOCKING (W/FLAPPER) (S/P)
5	99002676	WASH ARM, TOP (W/RETAINER) (S/P)
6	99002753	RETAINER, TOP WASH ARM (S/P)