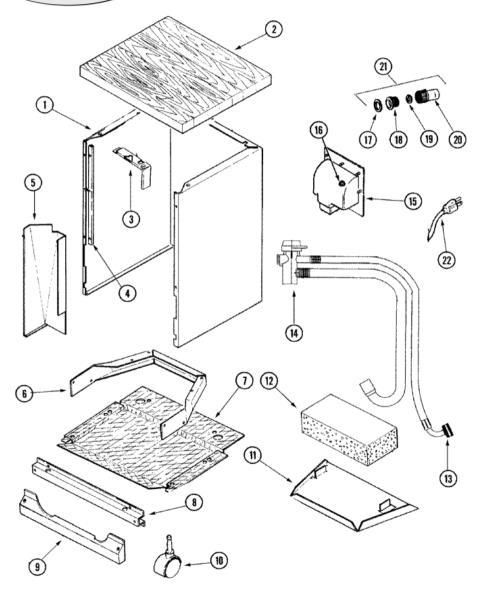


MDC5100AWW CABINET & FAUCET COUPLER ASSY





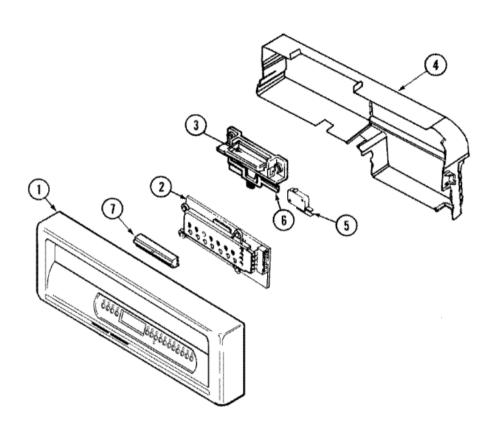
MDC5100AWW CABINET & FAUCET COUPLER ASSY

1	903776	CABINET, CMPLT (WHT) (S/P)
1	99002319	CLIP, CABINET (S/P)
1	912624	DESCONTINUADO
2	Y913220	SCREW, W C SPACER (S/P)
2	99001809	TOP, WOOD (S/P)
2	912625	SCREW (S/P)
3	912621	SCREW (S/P)
3	Y912842	SUPPORT, CABINET (S/P)
4	Y912848	TRIM, CABINET (S/P)
4	912625	SCREW (S/P)
5	Y912880	BARRIER, HOSE & CORD (S/P)
5	Y913129	CLIP (S/P)
5	912365	SCREW (S/P)
6	912365	SCREW (S/P)
6	Y912838	FRAME, REAR (S/P)
7	Y912843	BOTTOM, CABINET (S/P)
7	911917	FASTENER, INSULATION (S/P)
8	912365	SCREW (S/P)
8	912366	SCREW (S/P)
8	Y912837	FRAME, FRONT (S/P)
9	99001867	SCREW (S/P)
9	99001525	PANEL, TOE (WHT) (S/P)
10	903297	TWIN WHEEL CASTER (S/P)
11	Y912839	SHELF, COUNTERWEIGHT (S/P)
11	912365	SCREW (S/P)
12	912841	COUNTERWEIGHT (S/P)
12	Y912840	STRAP, HOLD DOWN (S/P)
13	Y013783	GASKET, INLET HOSE (S/P)
14	99001774	CLAMP, HOSE (1 3/8``) (S/P)
14	911058	SUPPORT, HOSE (S/P)
14	99001868	COUPLER & HOSE ASSY. (S/P)
15	Y912851	RECEPTACLE, HOSE (S/P)
16	910854	PALNUT FOR COUPLER RETAINER (S/P)

17	910209	WASHER FOR FAUCET ADAPTER (S/P)
18	910208	FAUCET ADAPTER (S/P)
19	910223	WASHER, AERATOR (S/P)
20	900084	DESCONTINUADO
21	3374592	AERATOR & PLUG ASSY (S/P)
22	912878	DESCONTINUADO
22	911445	WIRE CONNECTOR (S/P)
22	911532	STRAIN RELIEF GROMMET (S/P)
22	901115	POWER CORD W/CONNECTING NUT (S/P)
23	99001998	KIT, CONVERSION (DC-DB) (S/P)



MDC5100AWW CONTROL PANEL



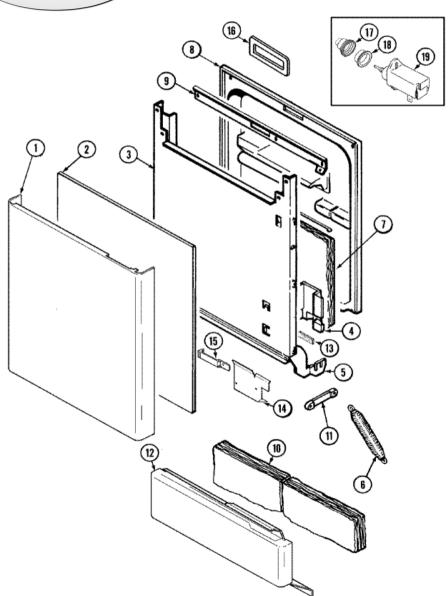


MDC5100AWW CONTROL PANEL

1	99002283	CONTROL PANEL ASY (WHT) (S/P)
1	912615	SCREW, No.8X1/2 HEX WASHER HEAD (S/P)
2	99002823	PCB ASSEMBLY (9-BUTTON)
3	99002240	HOLDER, SWITCH (S/P)
3	912615	SCREW, No.8X1/2 HEX WASHER HEAD (S/P)
4	99002080	BARRIER, CONTROL PANEL (S/P)
5	99002207	SWITCH, DOOR (S/P)
6	99001401	PAD, LATCH (S/P)
6	99002085	HANDLE, LATCH (WHT) (S/P)
6	99002381	FOAM, LATCH HANDLE (S/P)
6	99002382	COVER, LATCH (S/P)
7	99002009	INSERT, VENT LINER (S/P)
8	99002263	HARNESS, WIRE (S/P)
8	99002488	HARNESS, WIRE (S/P)



MDC5100AWW DOOR



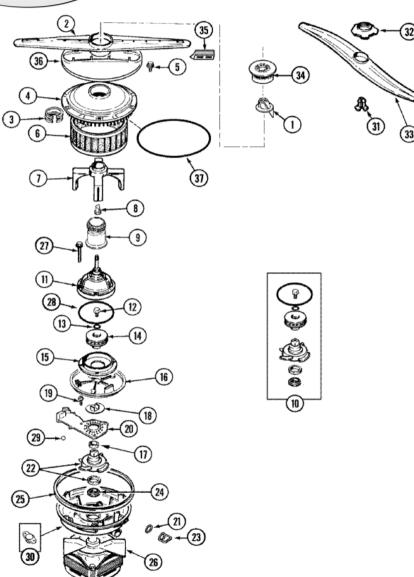


MDC5100AWW DOOR

		·
1	99001416	PANEL, DECORATOR (WHT)
1	99001445	SCREW, DECORATOR PANEL (WHT) (S/P)
2	99001415	FILLER, FRONT PANEL (S/P)
3	99002570	DOOR, OUTER (S/P)
3	99001688	GROUND WIRE, REINFORCEMENT (S/P)
4	912615	SCREW, No.8X1/2 HEX WASHER HEAD (S/P)
4	Y912666	RETAINER, WIRE (S/P)
4	99002362	SPACER, FOAM (S/P)
5	99001075	SCREW (S/P)
5	99001898	HINGE (LT) (S/P)
5	99001899	HINGE (RT) (S/P)
6	99002469	SPRING, DOOR (S/P)
7	99002411	INSULATION, DOOR (S/P)
8	Y912620	SCREW (S/P)
8	99002383	DOOR, INNER (S/P)
9	Y912668	BAR, REINFORCEMENT (S/P)
10	99002413	INSULATION, ACCESS PANEL (S/P)
11	912653	LINK, DOOR SPRING (S/P)
12	99001194	SCREW, ACCESS PANEL (S/P)
12	99002299	DESCONTINUADO
13	903233	FOAM STRIP, INSULATION (S/P)
14	912366	SCREW (S/P)
14	99003025	SHIELD, TUB (S/P)
15	99001444	STRAP, HARNESS (S/P)
15	912365	SCREW (S/P)
16	99001783	SEAL, VENT BACK (S/P)
17	99001805	GROMMET, VENT (S/P)
18	99001806	RETAINER, GROMMET (S/P)
19	99001807	MOTOR, WAX (S/P)



MDC5100AWW PUMP & MOTOR





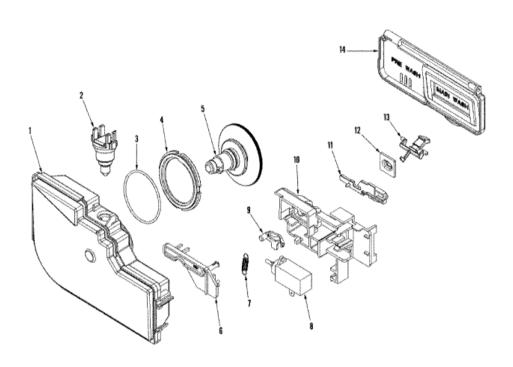
MDC5100AWW PUMP & MOTOR

1	99001787	NOZZLE, JUMP UP (GRAY) (S/P)
2	99001788	ARM ASSY., WASH (LWR-GRAY) (S/P)
3	912313	RING, SEAL (S/P)
4	99001789	FILTER ASSY., SECONDARY (S/P)
5	99001790	SCREW, SECONDARY FILTER (S/P)
6	99001791	FILTER, PUMP (S/P)
7	99002043	ASSEMBLY, RINSE ARM (S/P)
8	99001426	NUT, DISCHARGE HOUSING (S/P)
9	99002041	SUPPORT, WASH ARM (S/P)
10	99002103	SEAL KIT (MOTOR/PUMP) (S/P)
11	99002461	DISCHARGE HOUSING ASSY (UPR) (S/P)
12	910654	SCREW, IMPELLER (S/P)
13	910934	SEAL, O-RING (S/P)
14	99002069	IMPELLER ASSEMBLY (S/P)
15	99002279	PLATE, SUCTION (S/P)
16	99002280	SUPPORT, FILTER (S/P)
17	912510	O-RING (S/P)
18	912310	DISC, CUTTER (S/P)
19	99001081	SCREW (S/P)
20	99001795	COVER, DRAIN (S/P)
21	99001799	FLAPPER, VALVE (S/P)
22	903304	DRAIN IMPELLER ASSEMBLY (S/P)
23	99001800	CLIP, RETAINER (S/P)
24	902882	SEAL, PUMP
25	912529	GASKET, PUMP (S/P)
26	99002481	MOTOR/PUMP HOUSING ASSEMBLY (S/P)
27	912383	DESCONTINUADO
28	99001326	GASKET, DISCHARGE HSNG (UPR) (S/P)
29	99002281	BALL, CHECK (S/P)
30	99001980	FLANGE, THERMOSTAT/THERMISTOR (S/P)
30	912615	SCREW, No.8X1/2 HEX WASHER HEAD (S/P)
30	99001979	O-RING, PUMP THERMOSTAT (S/P)
30	99002565	THERMISTOR (S/P)

31	Y912681	RETAINER, SNAP SPRAY (S/P)
32	912680	OUTLET, SNAP (S/P)
33	99002418	ARM, WASH (UPR-WHT) (S/P)
34	99001428	CAP, WASH ARM (GRAY) (S/P)
35	99002288	SHIELD, RADIANT (S/P)
36	99001796	GUARD, FILTER (GRAY) (S/P)
37	99001797	O-RING (S/P)



MDC5100AWW RINSE AID & SOAP DISPENSER



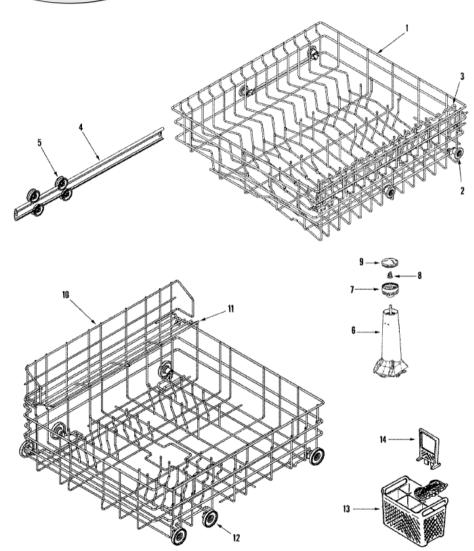


MDC5100AWW RINSE AID & SOAP DISPENSER

1	99002833	RESERVOIR, RINSE AID (S/P)
2	903124	PLUNGER ASSEMBLY (S/P)
3	99002003	O-RING, RESERVOIR (S/P)
4	99002005	NUT, RINSE AID (S/P)
5	903123	KNOB, RINSE AID (GRAY) (S/P)
6	99001289	SLIDER (S/P)
7	Y912676	SPRING, DISPENSER LATCH (S/P)
8	902899	MOTOR, WAX
9	99001287	PIVOT (S/P)
10	99001288	RETAINER (S/P)
10	912615	SCREW, No.8X1/2 HEX WASHER HEAD (S/P)
11	99001290	ACTUATOR, RINSE AID (S/P)
12	99001553	GROMMET, DISPENSER (S/P)
13	99001291	LATCH, DISPENSER (S/P)
14	Y912547	SPRING, CUP LID (S/P)
14	Y912678	PIN, HINGE (LONG) (S/P)
14	99002354	LID, DETERGENT CUP (GRAY) (S/P)
14	Y912679	PIN, HINGE (SHORT) (S/P)



MDC5100AWW TRACK & RACK ASSEMBLY



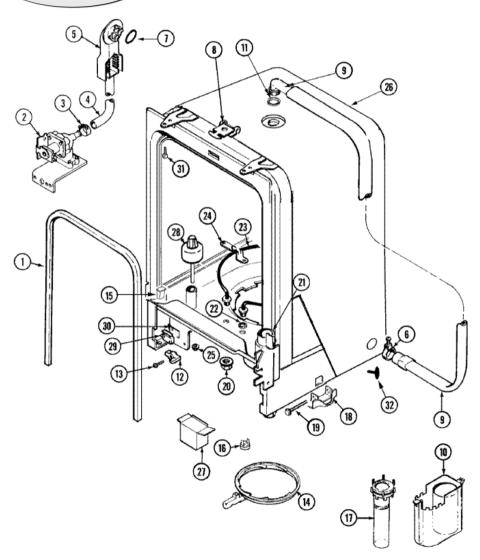


MDC5100AWW TRACK & RACK ASSEMBLY

1	99001454	RACK ASSEMBLY (UPR)
2	903093	WHEEL ASSEMBLY (UPR) (S/P)
3	99002396	RACK ASSEMBLY (LWR)
4	99002780	WHEEL ASSEMBLY (LWR) (S/P)
5	99002343	SHAFT, TUB WHEEL (S/P)
6	99001751	BASKET, SILVERWARE (W/COVER) (S/P)
7	903436	SHELF, RACK (LWR) (S/P)
8	99002135	STOP, RACK (GRAY) (S/P)
9	99001508	SHELF, RACK (UPR) (S/P)
10	99003319	TOWER, SPRAY (W/SHAFT-WHT) (S/P)
11	99001442	DIVERTER, SPRAY (GRAY) (S/P)
12	99001443	CAP, SPRAY DIVERTER (GRAY) (S/P)
13	99001426	NUT, DISCHARGE HOUSING (S/P)
14	Y912545	TRACK, RACK (S/P)
15	Y912798	WASHER, TUB WHEEL (S/P)
15	99002342	WHEEL, TUB (S/P)
15	99002946	WHEEL, TUB (S/P)
16	Y912708	HANDLE, SILVERWARE BASKET (S/P)
17	99002016	CAP, RACK (WHT) (S/P)
17	99002017	CAP, RACK (LIGHT GRAY) (S/P)



MDC5100AWW TUB





MDC5100AWW TUB

1 902894 SEAL, DOOR 2 903406 VALVE, WATER (S/P) 3 911856 CLAMP, SPRING (S/P) 4 912633 HOSE, INJECTOR (S/P) 5 912533 INJECTOR, WATER (S/P) 6 99002468 CLAMP, HOSE (1 1/4") (S/P) 7 912644 SEAL RING, INJECTOR (S/P) 8 912650 RETAINER, LATCH (S/P) 8 912873 SCREW, LATCH (S/P) 8 903098 DOOR LATCH HOOK ASSY (S/P) 8 99001355 HOOK, LATCH (S/P) 9 912647 HOSE, TOP SHOWER (S/P) 10 Y913095 DESCONTINUADO 11 910069 WASHER, TUB TOP (S/P) 12 912014 LEVER, ACTUATOR (S/P) 13 99002531 PIN, LEVER PIVOT (S/P) 15 99001885 DEFLECTOR, WATER (S/P) 16 99001852 THERMOSTAT, LIMITING (S/P)	_	000004	Ta
2 912365 SCREW (S/P) 3 911856 CLAMP, SPRING (S/P) 4 912633 HOSE, INJECTOR (S/P) 5 912533 INJECTOR, WATER (S/P) 6 99002468 CLAMP, HOSE (1 1/4``) (S/P) 7 912644 SEAL RING, INJECTOR (S/P) 8 912650 RETAINER, LATCH (S/P) 8 Y912873 SCREW, LATCH (S/P) 8 903098 DOOR LATCH HOOK ASSY (S/P) 8 99001355 HOOK, LATCH (S/P) 9 912647 HOSE, TOP SHOWER (S/P) 10 Y913095 DESCONTINUADO 11 910069 WASHER, TUB TOP (S/P) 12 912014 LEVER, ACTUATOR (S/P) 13 99002531 PIN, LEVER PIVOT (S/P) 14 Y912686 RING, LOCKING (S/P) 15 99001885 DEFLECTOR, WATER (S/P)	1	902894	SEAL, DOOR
3 911856 CLAMP, SPRING (S/P) 4 912633 HOSE, INJECTOR (S/P) 5 912533 INJECTOR, WATER (S/P) 6 99002468 CLAMP, HOSE (1 1/4``) (S/P) 7 912644 SEAL RING, INJECTOR (S/P) 8 912650 RETAINER, LATCH (S/P) 8 Y912873 SCREW, LATCH (S/P) 8 903098 DOOR LATCH HOOK ASSY (S/P) 8 99001355 HOOK, LATCH (S/P) 9 912647 HOSE, TOP SHOWER (S/P) 10 Y913095 DESCONTINUADO 11 910069 WASHER, TUB TOP (S/P) 12 912014 LEVER, ACTUATOR (S/P) 13 99002531 PIN, LEVER PIVOT (S/P) 14 Y912686 RING, LOCKING (S/P) 15 99001885 DEFLECTOR, WATER (S/P)			
4 912633 HOSE, INJECTOR (S/P) 5 912533 INJECTOR, WATER (S/P) 6 99002468 CLAMP, HOSE (1 1/4``) (S/P) 7 912644 SEAL RING, INJECTOR (S/P) 8 912650 RETAINER, LATCH (S/P) 8 Y912873 SCREW, LATCH (S/P) 8 903098 DOOR LATCH HOOK ASSY (S/P) 8 99001355 HOOK, LATCH (S/P) 9 912647 HOSE, TOP SHOWER (S/P) 10 Y913095 DESCONTINUADO 11 910069 WASHER, TUB TOP (S/P) 12 912014 LEVER, ACTUATOR (S/P) 13 99002531 PIN, LEVER PIVOT (S/P) 14 Y912686 RING, LOCKING (S/P) 15 99001885 DEFLECTOR, WATER (S/P)			` '
5 912533 INJECTOR, WATER (S/P) 6 99002468 CLAMP, HOSE (1 1/4``) (S/P) 7 912644 SEAL RING, INJECTOR (S/P) 8 912648 SPRING, LATCH (S/P) 8 912650 RETAINER, LATCH (S/P) 8 Y912873 SCREW, LATCH (S/P) 8 903098 DOOR LATCH HOOK ASSY (S/P) 8 99001355 HOOK, LATCH (S/P) 9 912647 HOSE, TOP SHOWER (S/P) 10 Y913095 DESCONTINUADO 11 910069 WASHER, TUB TOP (S/P) 12 912014 LEVER, ACTUATOR (S/P) 13 99002531 PIN, LEVER PIVOT (S/P) 14 Y912686 RING, LOCKING (S/P) 15 99001885 DEFLECTOR, WATER (S/P)		911856	CLAMP, SPRING (S/P)
6 99002468 CLAMP, HOSE (1 1/4``) (S/P) 7 912644 SEAL RING, INJECTOR (S/P) 8 912648 SPRING, LATCH (S/P) 8 912650 RETAINER, LATCH (S/P) 8 Y912873 SCREW, LATCH (S/P) 8 903098 DOOR LATCH HOOK ASSY (S/P) 8 99001355 HOOK, LATCH (S/P) 9 912647 HOSE, TOP SHOWER (S/P) 10 Y913095 DESCONTINUADO 11 910069 WASHER, TUB TOP (S/P) 12 912014 LEVER, ACTUATOR (S/P) 13 99002531 PIN, LEVER PIVOT (S/P) 14 Y912686 RING, LOCKING (S/P) 15 99001885 DEFLECTOR, WATER (S/P)		912633	HOSE, INJECTOR (S/P)
7 912644 SEAL RING, INJECTOR (S/P) 8 912648 SPRING, LATCH (S/P) 8 912650 RETAINER, LATCH (S/P) 8 Y912873 SCREW, LATCH (S/P) 8 903098 DOOR LATCH HOOK ASSY (S/P) 8 99001355 HOOK, LATCH (S/P) 9 912647 HOSE, TOP SHOWER (S/P) 10 Y913095 DESCONTINUADO 11 910069 WASHER, TUB TOP (S/P) 12 912014 LEVER, ACTUATOR (S/P) 13 99002531 PIN, LEVER PIVOT (S/P) 14 Y912686 RING, LOCKING (S/P) 15 99001885 DEFLECTOR, WATER (S/P)	5		INJECTOR, WATER (S/P)
8 912648 SPRING, LATCH (S/P) 8 912650 RETAINER, LATCH (S/P) 8 Y912873 SCREW, LATCH (S/P) 8 903098 DOOR LATCH HOOK ASSY (S/P) 8 99001355 HOOK, LATCH (S/P) 9 912647 HOSE, TOP SHOWER (S/P) 10 Y913095 DESCONTINUADO 11 910069 WASHER, TUB TOP (S/P) 12 912014 LEVER, ACTUATOR (S/P) 13 99002531 PIN, LEVER PIVOT (S/P) 14 Y912686 RING, LOCKING (S/P) 15 99001885 DEFLECTOR, WATER (S/P)		99002468	CLAMP, HOSE (1 1/4``) (S/P)
8 912650 RETAINER, LATCH (S/P) 8 Y912873 SCREW, LATCH (S/P) 8 903098 DOOR LATCH HOOK ASSY (S/P) 8 99001355 HOOK, LATCH (S/P) 9 912647 HOSE, TOP SHOWER (S/P) 10 Y913095 DESCONTINUADO 11 910069 WASHER, TUB TOP (S/P) 12 912014 LEVER, ACTUATOR (S/P) 13 99002531 PIN, LEVER PIVOT (S/P) 14 Y912686 RING, LOCKING (S/P) 15 99001885 DEFLECTOR, WATER (S/P)	7	912644	SEAL RING, INJECTOR (S/P)
8 Y912873 SCREW, LATCH (S/P) 8 903098 DOOR LATCH HOOK ASSY (S/P) 8 99001355 HOOK, LATCH (S/P) 9 912647 HOSE, TOP SHOWER (S/P) 10 Y913095 DESCONTINUADO 11 910069 WASHER, TUB TOP (S/P) 12 912014 LEVER, ACTUATOR (S/P) 13 99002531 PIN, LEVER PIVOT (S/P) 14 Y912686 RING, LOCKING (S/P) 15 99001885 DEFLECTOR, WATER (S/P)		912648	SPRING, LATCH (S/P)
8 903098 DOOR LATCH HOOK ASSY (S/P) 8 99001355 HOOK, LATCH (S/P) 9 912647 HOSE, TOP SHOWER (S/P) 10 Y913095 DESCONTINUADO 11 910069 WASHER, TUB TOP (S/P) 12 912014 LEVER, ACTUATOR (S/P) 13 99002531 PIN, LEVER PIVOT (S/P) 14 Y912686 RING, LOCKING (S/P) 15 99001885 DEFLECTOR, WATER (S/P)	8	912650	RETAINER, LATCH (S/P)
8 99001355 HOOK, LATCH (S/P) 9 912647 HOSE, TOP SHOWER (S/P) 10 Y913095 DESCONTINUADO 11 910069 WASHER, TUB TOP (S/P) 12 912014 LEVER, ACTUATOR (S/P) 13 99002531 PIN, LEVER PIVOT (S/P) 14 Y912686 RING, LOCKING (S/P) 15 99001885 DEFLECTOR, WATER (S/P)	8	Y912873	SCREW, LATCH (S/P)
9 912647 HOSE, TOP SHOWER (S/P) 10 Y913095 DESCONTINUADO 11 910069 WASHER, TUB TOP (S/P) 12 912014 LEVER, ACTUATOR (S/P) 13 99002531 PIN, LEVER PIVOT (S/P) 14 Y912686 RING, LOCKING (S/P) 15 99001885 DEFLECTOR, WATER (S/P)	8	903098	DOOR LATCH HOOK ASSY (S/P)
10 Y913095 DESCONTINUADO 11 910069 WASHER, TUB TOP (S/P) 12 912014 LEVER, ACTUATOR (S/P) 13 99002531 PIN, LEVER PIVOT (S/P) 14 Y912686 RING, LOCKING (S/P) 15 99001885 DEFLECTOR, WATER (S/P)	8	99001355	HOOK, LATCH (S/P)
11 910069 WASHER, TUB TOP (S/P) 12 912014 LEVER, ACTUATOR (S/P) 13 99002531 PIN, LEVER PIVOT (S/P) 14 Y912686 RING, LOCKING (S/P) 15 99001885 DEFLECTOR, WATER (S/P)	9	912647	HOSE, TOP SHOWER (S/P)
12 912014 LEVER, ACTUATOR (S/P) 13 99002531 PIN, LEVER PIVOT (S/P) 14 Y912686 RING, LOCKING (S/P) 15 99001885 DEFLECTOR, WATER (S/P)	10	Y913095	DESCONTINUADO
13 99002531 PIN, LEVER PIVOT (S/P) 14 Y912686 RING, LOCKING (S/P) 15 99001885 DEFLECTOR, WATER (S/P)	11	910069	WASHER, TUB TOP (S/P)
14 Y912686 RING, LOCKING (S/P) 15 99001885 DEFLECTOR, WATER (S/P)	12	912014	LEVER, ACTUATOR (S/P)
15 99001885 DEFLECTOR, WATER (S/P)	13	99002531	PIN, LEVER PIVOT (S/P)
	14	Y912686	RING, LOCKING (S/P)
16 99001852 THERMOSTAT, LIMITING (S/P)	15	99001885	DEFLECTOR, WATER (S/P)
	16	99001852	THERMOSTAT, LIMITING (S/P)
16 99001008 CLIP, THERMOSTAT (S/P)	16	99001008	CLIP, THERMOSTAT (S/P)
17 Y913096 TUBE, INLET (S/P)	17	Y913096	TUBE, INLET (S/P)
18 912651 BRACKET, ADJUSTING (S/P)	18	912651	BRACKET, ADJUSTING (S/P)
19 912613 SCREW, ADJUSTING BRACKET (S/P)	19	912613	SCREW, ADJUSTING BRACKET (S/P)
20 912645 NUT, HEATING ELEMENT (S/P)	20	912645	NUT, HEATING ELEMENT (S/P)
20 99001333 SLEEVE, INSULATING (S/P)	20	99001333	SLEEVE, INSULATING (S/P)
21 Y912659 CAP, AIR INLET (S/P)	21	Y912659	CAP, AIR INLET (S/P)
21 912622 SCREW (S/P)	21	912622	SCREW (S/P)
22 Y913079 O-RING, HEATER (S/P)		Y913079	O-RING, HEATER (S/P)
23 99002360 ELEMENT, HEATING (S/P)	23	99002360	ELEMENT, HEATING (S/P)
24 99002361 BRACKET, ELEMENT (S/P)	24	99002361	BRACKET, ELEMENT (S/P)
25 911265 PALNUT, FLOAT (S/P)	25	911265	PALNUT, FLOAT (S/P)

26	99002454	INSULATION, TUB (S/P)
27	912365	SCREW (S/P)
27	912563	BOX, TERMINAL (S/P)
28	99002363	FLOAT (S/P)
29	99002560	SWITCH, WATER LEVEL CONTROL (S/P)
29	912012	SCREW (S/P)
30	912365	SCREW (S/P)
30	912656	BRACKET, WATER LEVEL SWITCH (S/P)
31	912799	SCREW, CABINET MOUNT (S/P)
32	911917	FASTENER, INSULATION (S/P)